# METGAL

**ELECTRONICS BENCH TOOL SOLUTIONS** 



HAND SOLDERING, DESOLDERING AND REWORK

CONVECTION REWORK

FUME EXTRACTION

FLUID DISPENSING



www.metcal.com









HAND SOLDERING

**CONVECTION REW** 



# DELIVERING CORE TECHNOLOGICAL ADVANTAGES WITH BEST-IN-CLASS PERFORMANCE.

### **CONTACT US**

### NORTH AMERICA

OK International, Inc. 12151 Monarch Street Garden Grove, CA 92841 Tel: 1-714-799-9910 Fax: 1-714-799-9533 INFO@OKINTERNATIONAL.COM

### **EUROPE**

OK INTERNATIONAL LTD.
EAGLE CLOSE, CHANDLERS FORD
HAMPSHIRE, SO53 4NF, U.K.
Tel: +44 (0) 23 8048 9100
FAX: +44 (0) 23 8048 9109
EUROPE@OKINTERNATIONAL.COM

GERMAN SALES SUPPORT Tel: +49 (03222 109 1900 FAX: +49 (0)3222 109 1901 D-INFO@OKINTERNATIONAL.COM

FRENCH SALES SUPPORT
Tel: +33 (0)1 76 71 04 03
FAX: +33 (0)1 70 71 21 50
FR-INFO@OKINTERNATIONAL.COM

ASIA
OK INTERNATIONAL
4 FLOOR WEST, 1ST BUILDING,
TINGWE INDUSTRIAL PARK, 6
LIUFANG ROAD
BAOCHENG 67TH AREA,
BAOAN DISTRICT SHENZHEN,
GUANGDONG, 518101

Tel: +86-138-2318-7408 CHINA@OKINTERNATIONAL.COM

SALES SUPPORT JAPAN SALES: +81-198-22-7928 SERVICE: +81-03-4520-9629 FAX: +81-03-6745-1439









ORK FUME EXTRACTION

FLUID DISPENSING

### **TABLE OF CONTENTS**

	Hand Soldering, Desoldering and Rework MX-5200 Series	
	MX-500 Series	6
	MX Series Hand-pieces & Accessories	7-8
New	Solder Wire Feeder/Dual-Cartridge Handpie	ce9
New	Hoof Tips and Dual Cartridge Tips	16
	MX Cartridges	11-19
	Multi Function Rework Series	20-25
	Production Soldering Series	26-27
	MFR /PS Tips and Cartridges	28-33
	Convection Rework	34-55
	Scorpion Rework Systems	
	Advanced Package Rework Systems	
New	Scarab Site Cleaning System	
	Modular Rework System	
	Hand Held Convection Series	49, 50
	HCT2-120 Digital Hot Air Pencil	56-57
	Pre-Heater Series	51, 52
	Fume Extraction	58-61
	BVX Portable Series	58
	Multi Function Series	
	Arms and Accessories	60
	Tip Extraction Series	61
	Fluid Dispensing	61-65
	Dispensers / Controllers	
	Dispensing Tips	
	Dispensing Consumables	
	Accessories	









Visit our site **WWW.metcal.com** and social media sites for additional product information, applications, videos, special offers and more!


We are committed to understanding the product needs of our customers, and supply professional grade products that are innovative, reliable, price competitive and easy to use.



Metcal is part of the OK International family and provides expert product support and responsive customer service, with localization to meet regional market needs.

SERVING THE ELECTRONICS ASSEMBLY INDUSTRY FOR OVER 30 YEARS

# Hand Soldering, Desoldering &



# **SmartHeat® Technology**

OK International is the original supplier of SmartHeat® Soldering Technology. SmartHeat® senses the exact thermal requirement for each solder joint and responds by delivering the precise amount of thermal energy required to create a reliable connection.

The result is a high degree of control without resorting to higher tip idle temperatures required by conventional heater process technologies. Consequently, the risk of component and board damage is minimized. This is especially important with the greater thermal demands required by lead-free applications.



# **Rework Systems Overview**

S

M

# **Single Port Selectable**



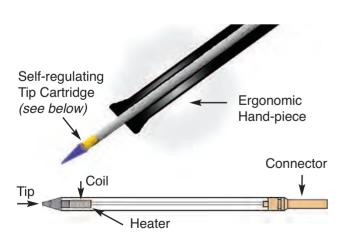
**MX-500 Series** 

# **Dual Port Simultaneous**



MX-5200 Series





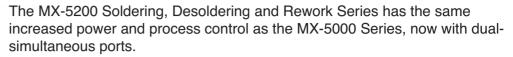
# SmartHeat® Soldering Technology = Variable Power / Fixed Temperature

- SmartHeat® tips and cartridges sense the load and instantly deliver the right amount of heat directly to the solder joint.
- The required solder joint temperature drives the heating process, as opposed to the idle tip temperature setting (as in a conventional iron).
- Operates at lower and safer temperatures. Power is delivered in proportion to the load. SmartHeat® technology eliminates overshoot.
- No calibration required saves money and eliminates system down-time.

Watch our SmartHeat® Video on YouTube or www.metcal.com

# **MX-5200 Dual Simultaneous**

Soldering, Desoldering & Rework Systems



For two users or single user with dual applications. The MX-5200 can be operated with two hand-pieces dynamically sharing the 80 watts output power based on demand adding even more application flexibility and speed.

**Fast time-to-recovery.** Delivers increased production rates and throughput no matter the application. The challenges of high mass components, multilayered boards and lead-free solders are seamlessly tackled by the MX-5200 super-charged power supply.

**SmartHeat process control.** The technology built-in every Metcal System means that soldering and rework are always performed at safe, controlled temperatures. Metcal users know that moderate fixed temperatures, where power is varied, provides the best assurance for a well controlled soldering and rework process.

**TipSaver™ Workstand improves** tip life as well as operator ergonomics. This "Auto-Sleep" Workstand reduces the power to the hand-piece when it is placed in the Metcal TipSaver™ Workstand.

Reduction in power will substantially decrease tip oxidation, a major cause of reduced tip life.

**Ergonomic Hand-pieces.** The aluminium hand-pieces for soldering and rework provides a cooler, lighter weight and more comfortable feel for the operator. And, the Metcal UltraFine™ Hand-piece features a new generation of extremely fine diameter cartridges in a slim profiled handle. Both of these hand-pieces uniquely offer users a choice of three interchangeable grips.

**ESD** safe and features incoming AC ground monitoring circuitry. The AC (mains) ground monitor detects power line ground failure, immediately alerting the operator and shuting down the system. Only after the power line ground has been restored can the MX-5200 be restarted and soldering operations can be resumed.

**Built-in power indication meter** with digital display and bar graph that visually provides the operator with feedback on the status of the soldering operation. Whether using a large mass rework tip for QFPs or a fine-point soldering tip, the power indication meter is a valuable resource for making consistent, acceptable solder joints.

### Four mode indicators:

**Ready Mode**: The hand-piece is removed from the workstand, ready for soldering or rework.

**Power Mode**: The hand-piece's tip is in contact with the load. The power indication meter provides graphical and numeric feedback on the system power output.

**Sleep Mode**: The hand-piece is at rest in the workstand; power is reduced to the hand-piece.

**Powersave Mode**: Power to the hand-piece is shut off. This programmable sleep feature allows an operator to set the desired time to cut off power to the hand-piece (from 10 to 120 min.).

# **MX-5200 Dual Simultaneous**

Soldering, Desoldering & Rework Systems

### SYSTEMS CONFIGURATION

PART	MX-PS5200		Hand-	pieces	TipSaver™ Workstands			
NUMBER	Power Supply	MX-H1-AV	MX-H2-UF	MX-PTZ	MX-DS1	MX-W1AV	MX-W4PT	MX-W5DS
MX-5210	~	~				~		
MX-5211	~	~ ~				~ ~		
MX-5220	~		~			~		
MX-5241	~	~		~		~	~	
MX-5250	~				<b>✓</b>			~
MX-5251	~	~			~	~		~

### SYSTEMS WITH ONE HAND-PIECE

MX-5210 Soldering and Rework System

Configured with the Advanced™ Hand-piece. Highly effective for soldering applications including: lead-free, high mass components or boards, thermally sensitive components requiring low operating temperature, high volume production

soldering and touch-up soldering operations.

> Soldering cartridges: STTC Series and **SMTC Series**

### **S**YSTEMS WITH TWO



Soldering cartridges: STTC Series and **SMTC Series** 



Soldering cartridges: UFTC cartridges featuring small tip geometries and low mass, suited for small part soldering.



Tweezer cartridges: PTTC Series. Soldering Cartridges: STTC and SMTC Series



Desoldering cartridges: STDC Series provides fast, high quality results

NOTE: Unit requires shop air for desoldering.



MX-5251 Soldering, Desoldering and Rework System For through-hole desoldering, general soldering, and SMD rework applications. Includes two hand-pieces: the Advanced™ Hand-piece and the MX-DS1 Desoldering hand-piece. Ideal for mixed technology boards. Provides versatility for adressing soldering & rework tasks.

> Desoldering cartridges: STDC Series Soldering cartridges: STTC and SMTC Series.

NOTE: Unit requires shop air for desoldering.

# **MX-500 Dual Switchable Output**

Soldering, Desoldering & Rework Systems

Metcal's MX-500 Soldering and Rework System has been reimagined, adding features and a new look to a bench top icon. The system utilizes SmartHeat® Technology, where each cartridge is equipped with a self-regulating heater which 'senses' its own temperature and closely maintains its pre-set idle temperature for the life of the heater-tip. The tip temperature is determined by the inherent metallurgical properties of the heater; no external adjustment or equipment is required. The MX-500 retains switchable dual port, 40W operation while introducing numerous new features in a new housing.



### **Key Features & Benefits**

- ▶ A built in Net Power Meter which will display a graphical and numerical representation of the power applied to the cartridge.
- User Programmable PowerSave Mode: the time to enter PowerSave Mode is adjustable from 10 to 120 minutes.
- Ground Fault Interrupt: AC ground monitor detects power line ground failures and immediately alerts the operator and shuts down the system.
- Universal Power Supply: automatically senses the input line voltage and adjusts accordingly, which allows for worldwide operation without adaptors or a change in performance.
- ▶ Full compatibility with existing and previous MX upgrade kits, tip-cartridges, hand-pieces and accessories.

### SYSTEM WITH ONE HAND-PIECE



### MX-500S Soldering / Rework System

Power supply, MX-RM3E soldering and rework hand-piece and WS1 sleeper workstand

### Soldering cartridges: STTC Series and SMTC Series



# MX-500AV Soldering / Rework System

Power supply, MX-H1-AV Advanced™ hand-piece and MX-W1AV workstand

# Soldering cartridges:

STTC Series and SMTC Series



### MX-500UF Ultrafine™ Soldering System

Power supply, MX-H2-UF Ultrafine™ hand-piece and MX-W1AV workstand

Soldering cartridges: UFTC Series

### SYSTEMS WITH TWO HAND-PIECES



### MX-500SPT Rework System

Power supply, MX-PTZ precision tweezer hand-piece with MX-W4PT TipSaver workstand and MX-RM3E soldering and rework hand-piece and WS1 sleeper workstand.

# Tweezer cartridges: PTTC Series. Soldering Cartridges: STTC and SMTC Series



### MX-500DS Desoldering System

Power supply, MX-DS1 desoldering handpiece with MX-W5DS TipSaver workstand and MX-RM3E soldering and rework handpiece and WS1 sleeper workstand.

# **Desoldering cartridges:** STDC Series **Soldering cartridges:**

STTC and SMTC Series.

NOTE: Unit requires shop air for desoldering.

### POWER SUPPLY WITH NO HAND-PIECE



### MX-500P

MX-500 dual port switchable power supply

NOTE: Additional Hand-pieces and Upgrade Kits are available, see pages 7 and 8

# **MX Series Hand-pieces**

Soldering, Desoldering & Rework Systems

The MX-500 AND MX-5200 Series offers users a choice of hand-pieces to meet the customer's application needs. Each hand-piece has its own range of cartridges with many choices available for tip geometry and temperature. The hand-pieces below are compatible with existing MX-500 and MX-5200 Systems as well as backward compatible with previous MX-500 and MX-5000 Systems











Hand-pieces	Cartridges

MX-RM3E Metcal Hand-piece





STTC Soldering Cartridges See pages 11-12.



**SMTC Rework Cartridges** See pages 14-15.

**UFTC** Ultra Fine Soldering

Cartridges. See page 13.

MX-H2-UF Metcal UltraFine™ Hand-piece





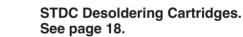








the previous TALON hand-piece and the existing MX-TALON-01 upgrade kit. See page 15.









	Hand-pieces and Grips		
MX-H1-AV 1	Metcal Advanced™ Hand-piece with cord, soldering and rework, two grips included (see *)		
MX-H1GR <sup>2</sup>	Grip Metcal Advanced™ Hand-piece with black sleeve in ring pattern (*)		
MX-H1GS 3	Grip Metcal Advanced™ Hand-piece with black scallop pattern		
MX-H1GKG 4	Grip Metcal Advanced™ Hand-piece with green knob pattern (*)		
MX-H1-BSR-5	Replacement Sleeve only, black ring pattern (pack of 5) - For MX-H1-AV and MX-H1GR		
MX-H1-BSS-5	Replacement Sleeve only, black scallop pattern (pack of 5) - For MX-H1-AV and MX-H1GS		
MX-H1-GSK-5	Replacement Sleeve only, green knob pattern (pack of 5) - For MX-H1-AV and MX-H1GKG		
MX-H2-UF 5	Metcal UltraFine™ Hand-piece with cord, fine soldering, two grips included (see **)		
MX-H2GR 6	Grip Metcal UltraFine™ Hand-piece with black sleeve in ring pattern (**)		
MX-H2GRS 7	Short grip Metcal UltraFine™ Hand-piece with black sleeve in ring pattern		
MX-H2GS	Grip Metcal UltraFine™ Hand-piece with black sleeve in scallop pattern		
MX-H2GKG	Grip Metcal UltraFine™ Hand-piece with green sleeve in knob pattern (**)		
MX-H2-BSR-5	Replacement Sleeve only, black ring pattern (pack of 5) - For MX-H2-UF and MX-H2GR		
MX-H2-BSS-5	Replacement Sleeve only, black ring pattern (pack of 5) - For MX-H2-UF and MX-H2GS		
MX-H2-GSK-5	Replacement Sleeve only, black ring pattern (pack of 5) - For MX-H2-UF and MX-H2GKG		
MX-RM3E 8	Metcal Soldering / Rework Hand-piece		
MX-PTZ 9 Metcal Precision Tweezer Hand-piece, SMD rework			
MX-DS1 10	Metcal Desoldering Hand-piece		
MX-RM8E	Metcal Desoldering Hand-piece Cord for MX-DS1		
MX-RM5E	Standard Robotic cable (1.83m / 6ft) with connector for Soldering/Rework cartridges		
MX-RM6E	Metcal Soldering / Rework Hand-piece for long reach cartridge access		

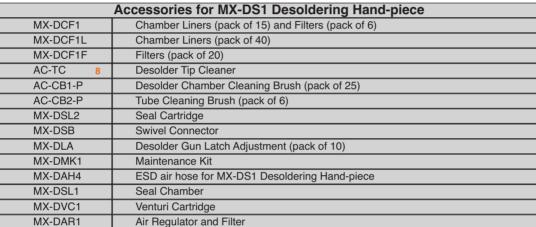
NOTE: Cartridges are not included with hand-pieces. A cartridge removal pad (MX-CP1 see page 8) is included with every hand-piece.

# **MX Series Accessories**

Workstands and Accessories						
MX-W1AV	1	Metcal TipSaver™ Workstand, for Metcal Advanced™ and UltraFine™ Hand-pieces				
MX-W1CR		Cradle for TipSaver™ Workstand, Advanced™ and UltraFine™ Hand-pieces, incl. knobs				
MX-W4PT	2	Metcal TipSaver™ Workstand, for MX-PTZ Hand-piece				
MX-W4CR		Cradle for Metcal TipSaver™ Workstand, MX-PTZ Hand-piece, includes knobs				
MX-W5DS		Metcal TipSaver™ Workstand, for MX-DS1 Hand-piece				
MX-W5CR		Cradle for Metcal TipSaver™ Workstand, MX-DS1 Hand-piece, includes knobs				
WS1	3	Sleeper Soldering Workstand for MX-RM3E hand-piece				
WST		Talon Workstand for MX-TALON hand-piece				
AC-Y10	4	Yellow sponge, pack of 10				
AC-YS3-P		Yellow sponge, pack of 50				
AC-BP	5	Brass pad, pack of 10				
AC-BRUSH		Soft Brass Brush				
MX-CP1	7	Cartridge removal pad				
AC-CK2		Green Lead Free identification ring for STTC cartridges (pack of 50)				

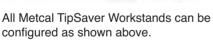
es	
obs	









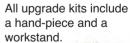






U	UPGRADE KITS GUIDE: HAND-PIECE AND WORKSTAND								
PART	Hand-pieces						Workstands		
NUMBER			MX-PTZ Precision Tweezers		MX-HPDC	MX-W1AV	MX-W4PT	MX-W5DS	MX-WHPDC
MX-UK1	<b>&gt;</b>					<b>✓</b>			
MX-UK2		<b>~</b>				<b>~</b>			
MX-UK3					~				~
MX-UK4			~				~		
MX-UK5				~				~	

MX-TALON-01 Upgrade kit is also available for the MX-500 Series. It includes the previous MX-TALON hand-piece and WST workstand (as shown right). The TALON hand-piece is for use with TATC cartridges only.







# Solder Wire Feeder

Metcal's USF-1000 Solder Wire Feed System adds control and convenience to your soldering process. The digital controls, high performance, and its ability to handle multiple solder diameters provide repeatability and functionality to your process. The USF-1000 pairs with Metcal's SmartHeat® MX-5200 or MX-500 Soldering and Rework Systems.

The soldering system utilizes SmartHeat® Technology, wherein each cartridge is equipped with a self-regulating heater which 'senses' its own temperature and closely maintains its pre-set idle temperature for the life of the heater-tip.



### **Systems Configuration & Upgrade Kits**

### MX-5200-SF Soldering / Rework System with USF-1000

Power supply, solder feeder, MX-H7-SF solder feeder hand-piece, USF-FTA-12 Feeder Tube Assembly, USF-GTA-12 Teflon Nozzle, AC-FS1 footswitch and WS1 sleeper work stand



## MX-500-SF Soldering / Rework System with USF-1000

Power supply, solder feeder, MX-H7-SF solder feeder hand-piece, USF-FTA-12 Feeder Tube Assembly, USF-GTA-12 Teflon Nozzle, AC-FS1 footswitch and WS1 sleeper work stand



### **Accessories & Spares**

MX-H7-SF	Solder Wire Feeder hand-piece for MX system
USF-FTA-06	Feeder Tube Assembly, 0.25-0.39mm wire dia.
USF-FTA-12	Feeder Tube Assembly, 0.56-0.71mm wire dia.
USF-FTA-17	Feeder Tube Assembly, 0.79-1.27mm wire dia.
USF-GTA-06	Guide Tube and Teflon Nozzle
USF-GTA-12	Guide Tube and Teflon Nozzle
USF-GTA-17	Guide Tube and Teflon Nozzle
AC-FS1	Footswitch

### **Features & Benefits**

- Digital Controls with multiple Modes of Operation: Forward Feed, Retraction, Delay, and Speed are programmable parameters in either the automatic, forward, or the backward mode of operation.
- Large LCD Display: displays program parameters and a cycle counter with the selectable unit of measure, millimeters or inches.
- Internal Program Storage: stores internally thirty (30) programs allowing the operator to select the right program for the right application
- Password Protection: prevents unintended changes to stored programs
- Multiple Solder Diameters: compatible with solder diameters 0.4mm to 1.80mm
- Solder Feed Blades: reduces the tendency for solder balls to form at point of use
- Solder Spool Lock: secures the solder spool to the unit

**USF-1000**: solder feeder, MX-H7-SF solder feeder hand-piece, USF-FTA-12 Feeder Tube Assembly, USF-GTA-12 Teflon Nozzle, AC-FS1 footswitch and WS1sleeper



# MX Series Specifications Soldering, Desoldering & Rework Systems



# **MX-5200**

Ambient Operating Temperature	10 - 40°C
Maximum Enclosure Temperature	55°C
Input Line Voltage	100 - 240 VAC, grounded circuit
Input Line Frequency	50/60 Hz
Rated Power Consumption	125W
Output Power	Single mode: 80 Watts max. per channel *
	Dual Mode: 80 Watts shared dynamically *
Output Frequency	13.56 MHz *
Power Supply Dimensions w x d x h	12.1 cm (4.8") x 13.0 cm (5.1") x 23.5 cm (9.3")
Certification / Marking	cTUVus, CE
Tip-to-Ground Potential	<2mV
Tip-to-Ground Resistance	<2 ohms
Idle Temperature Stability	± 1.1°C in still air
Hand-piece Cable Length	L=182 cm (72"), burn proof, ESD safe
Hand-piece Connector	F connector
Weight of the power supply	7.4 lbs (3.35 kg)
* DE 0 T	

<sup>\*</sup> RF SmartHeat Technology provides greater power. More details at www.metcal.com/smartheat

# **MX-500**

Ambient Operating Temperature	10 - 40°C
Maximum Enclosure Temperature	55°C
Input Line Voltage	100 - 240 VAC, grounded circuit
Input Line Frequency	50/60 Hz
Rated Power Consumption	70 W
Output Power	40 Watts max. RF SmartHeat Power *
Output Frequency	13.56 MHz *
Power Supply Dimensions w x d x h	12.1 cm (4.8") x 12.1 cm (4.8") x 2.2 cm (8.8")
Certification / Marking	cNRTLus, CE
Tip-to-Ground Potential	<2mV
Tip-to-Ground Resistance	<2 ohms
Idle Temperature Stability	± 1.1°C in still air
Hand-piece Cable Length	L=182 cm (72"), burn proof, ESD safe
Hand-piece Connector	F connector
Weight of the power supply	5.85 lbs (2.65 kg)

<sup>\*</sup> RF SmartHeat Technology provides greater power. More details at www.metcal.com/smartheat

# **STTC Soldering Cartridges**

STTC SOLDERING CARTRIDGES	Compatible with: MX-500, MX-5000 and MX-5200 Systems / MX-RM3E and MX-H1-AV hand-pieces					
0.24° 6.0mm 1.0mm	STTC-025P STTC-125P STTC-825P	CHISEL	0.10" - 6.0mm 2.5mm	STTC-036P STTC-136P STTC-836P		
1.04" 9.1mm	STTC- <b>5</b> 25 STTC- <b>0</b> 25 STTC- <b>1</b> 25 STTC- <b>8</b> 25		.10" 9.9mm	STTC- <b>5</b> 36 STTC- <b>0</b> 36 STTC-136 STTC- <b>8</b> 36		
0.055' 1.4mm = 0.24'	STTC-038P STTC-138P STTC-838P		.12" 4.8mm	STTC-513 STTC-013 STTC-113 STTC-813		
1.5mm	STTC- <b>5</b> 38 STTC- <b>0</b> 38 STTC- <b>1</b> 38 STTC- <b>8</b> 38		.85° 21.6mm	STTC- <b>0</b> 20 STTC-120 STTC- <b>8</b> 20		
1.06" 1.5mm  47"  — 11.9mm —	STTC- <b>5</b> 99 STTC- <b>0</b> 99 STTC-199 STTC- <b>8</b> 99	ONICAL	ONICAL			STTC-517 STTC-017 STTC-117 STTC-817
0.24" 6.0mm 1.8mm	STTC-037P STTC-137P STTC-837P			11.45" 11.4mm 5,0mm	STTC- <b>5</b> 65 STTC- <b>0</b> 65 STTC-165 STTC- <b>8</b> 65	
9.9mm 1.78mm	STTC- <b>5</b> 37 STTC- <b>0</b> 37 STTC- <b>1</b> 37 STTC- <b>8</b> 37			.01" .52" .25mm 13.2mm	STTC-090 STTC-190 STTC- <b>8</b> 90	
.97° 1.78mm .39° -9.9mm ->	STTC- <b>5</b> 98 STTC- <b>0</b> 98 STTC- <b>1</b> 98 STTC- <b>8</b> 98	Ö	0.4mm 31" +7.9mm-+	STTC-526 STTC-026 STTC-126 STTC-826		
.07" 16.0mm	STTC- <b>0</b> 42 STTC- <b>1</b> 42 STTC- <b>8</b> 42		016" 8.4mm	STTC-522 STTC-022 STTC-122 STTC-822		
4.7mm 1.08° 1.08° 1.03mm	STTC- <b>5</b> 14 STTC- <b>0</b> 14 STTC- <b>1</b> 14		0.016° 8.5mm	STTC- <b>0</b> 45P STTC-145P STTC- <b>8</b> 45P		

<sup>5 = 500</sup> Series and 0 = 600 Series for temperature sensitive applications - 1 = 700 Series for most standard applications. 8 = 800 Series for Ceramic and high thermal demand applications.

# **STTC Soldering Cartridges**

	STTC SOLDERING CARTRIDGES	Compatible with: MX-500, MX-5	000 a	nd MX-5200 Systems / MX-RM3E a	nd MX-H1-AV hand-pieces
CONICAL	.016* 13.7mm	STTC-506 STTC-006 STTC-106 STTC-806	CONICAL	04" 16.7mm 1.0mm	STTC- <b>0</b> 07 STTC- <b>1</b> 07 STTC- <b>8</b> 07
	.58" 14.7mm 0.4mm	STTC-545 STTC-045 STTC-145 STTC-845 STTC-540 STTC-040 STTC-140 STTC-140		1.3mm .86° .21.8mm	STTC- <b>0</b> 41 STTC- <b>1</b> 41 STTC- <b>8</b> 41
	0.4mm			1.0mm	STTC- <b>5</b> 46 STTC- <b>0</b> 46 STTC- <b>1</b> 46 STTC- <b>8</b> 46
		STTC-011 STTC-111	STTC-111		STTC-047P STTC-147P
	.19"	STTC-516 STTC-016 STTC-116		0.07° 1.78mm	STTC-847P
	0.5mm	STTC-816  STTC-544  STTC-044  STTC-144  STTC-844  STTC-543  STTC-043  STTC-143  STTC-143  STTC-843	.07" 1.78mm 39" 9.9mm	STTC- <b>5</b> 35 STTC- <b>0</b> 35 STTC- <b>1</b> 35	
	.02" 15.2mm t 0.5mm			.07" 11.7mm 1.78mm 30°	STTC- <b>5</b> 05 STTC- <b>0</b> 05 STTC-105
	0.25° 6.5mm	STTC-101P STTC-801P		1.78mm 14.2mm	STTC- <b>5</b> 47 STTC- <b>0</b> 47 STTC- <b>1</b> 47 STTC- <b>8</b> 47
	.04" 9.9mm	STTC-531 STTC-031 STTC-131			
	.04" 13.5mm	STTC-501 STTC-001 STTC-101			

5 = 500 Series and 0 = 600 Series for temperature sensitive applications - 1 = 700 Series for most standard applications. 8 = 800 Series for Ceramic and high thermal demand applications.

# **UFTC UltraFine Soldering Cartridges**

	UFTC ULTRAFINE SOLDERING CARTRIDGES	Compatible with: MX-500, MX-50	00 a	nd MX-5200 Systems and MX-H2-U	F hand-piece
CONICAL	0.005' 0.13mm	UFTC-7CN01	CHISEL	0.02' 5.1mm 0.02' 0.6mm	UFTC-6CH06 UFTC-7CH06
	0.01°	UFTC-6CN02 UFTC-7CN02		0.024'————————————————————————————————————	UFTC-6CHL06 UFTC-7CHL06
	0.008 0.22" 5.5mm	UFTC-7CNB02		0.03°	UFTC-6CH08 UFTC-7CH08
	0.02' 5.1mm	UFTC-6CN04 UFTC-7CN04		0.031' 8.97mm 0.031' 0.8mm	UFTC-6CHL08 UFTC-7CHL08
	0.02' 0.4mm	UFTC-7CNL04		0.2° 5.1mm 0.05°	UFTC-6CH12 UFTC-7CH12
	0.22' 5.5mm 0.016' 0.4mm	UFTC-6CNB04 UFTC-7CNB04			
HOOF	0.031' 455 0.8mm - 0.2' 5,1mm	UFTC-6DRH408 UFTC-7DRH408			
	0.048'	UFTC-7DRH412			

7 = 700 Series for most standard applications 6 = 600 Series for temperature sensitive applications

# **SMTC Rework Cartridges**

	SMTC REWORK CA	RTRIDGES				MX-500, MX- n are in mm (inc		and MX-5200 System	s / MX-RM3	E and	MX-H1	-AV ha	and-pie	eces
			Α	D	В	SMT TYPE				Α	A2	D	В	SMT
SLOT	D	SMTC-505 SMTC-005 SMTC-105	1.7 (.068)	1.27 (.05)	2.5 (.10)	SOT-23	TUNNEL	A A2	SMTC-004 SMTC-104		5.08 (.20)	2.3 (.90)	4.32 (.17)	so
		SMTC-596 SMTC-096 SMTC-196	1.78 (.070)	1.02 (.040)	1.02 (.040)	Chip 0402, 0603			SMTC-006 SMTC-106		5.08 (.20)		10.16 (.40)	SOI/
		SMTC-088 SMTC-188	2.03 (.080)	1.52 (.60)	1.27 (.050)	Chip 0402, 0603,			SMTC-0142 SMTC-1142					SOI
	_		, ,	, ,	, ,	0805		B B	SMTC-047	8.51	8.51	5.08	6.35	DF
	В 	SMTC-501	2.3	1.8	1.3				SMTC-147	(.335)	(.335)	(.200)	(.250)	
		SMTC-001 SMTC-101	(.090)	(.070)		Chip 0805			SMTC-126	8.64 (.340)		1.88 (.074)	18.8 (.740)	SO.
		SMTC-502 SMTC-002 SMTC-102	3.6 (.14)	1.8 (.07)	1.5 (.06)	Chip 1206,1210			SMTC-007 SMTC-107					SOI
		SMTC-132	3.81 (.150)	2.54 (.10)	2.41 (.095)	Chip Box B EIA SOPM-3528			SMTC-009 SMTC-109					SOI
		SMTC-536 SMTC-036 SMTC-136	4.8 (.190)	4.06 (.16)	2.8 (.110)	Chip Box B EIA SOPM-4532			SMTC-010 SMTC-110					SOI
		SMTC-503 SMTC-003 SMTC-103	4.83 (.190)	1.91 (.075)	2.03 (.080)	Chip 1812			SMTC-040 SMTC-140					SO. SOI
l														Щ.

		Α	A2	D	В	SMT TYPE
A A2	SMTC-004 SMTC-104			2.3 (.90)	4.32 (.17)	SOIC-8
	SMTC-006 SMTC-106			2.3 (.90)	10.16 (.40)	SOIC-14, 16
I I	SMTC- <b>0</b> 142 SMTC-1142					SOIC-14
B B	SMTC-047 SMTC-147			5.08 (.200)		DPAC
	SMTC-126		8.0 (.315)		18.8 (.740)	SOJ-28, SOM-32
	SMTC-007 SMTC-107				18.3 (.720)	SOIC-28
	SMTC-009 SMTC-109					SOIC-24
	SMTC-010 SMTC-110				13.20 (.520)	
	SMTC-040 SMTC-140				25.9 (1.02)	SOJ-40, SOM-32

<sup>5 = 500</sup> Series & 0 = 600 Series for temperature sensitive applications. 1 = 700 Series for most standard applications.

# **SMTC Rework Cartridges**

	SMTC Rework	K CARTRIDO	GES							d MX-5200 Systems / Nons shown are in mm (inche						
			Α	A2	D	В	B2	SMT TYPE				Α	BLADE TYPE			
Ω	<b>→</b> D ←	SMTC-0121 SMTC-1121	8.38 (.330)	8.38 (.330)	2.54 (.100)	8.38 (.330)	8.38 (.330)	SQFP 48 (EIJA)	ш		SMTC-064 SMTC-164		Short			
QUAI	A A2	SMTC-012 SMTC-112 SMTC-0120	10.16 (.400) 11.18	9.14 (.360) 11.18	3.80 (.150) 2.54	10.16 (.400) 11.18	9.14 (.360) 11.18	PLCC 20 SQFP 64	LADI	0.20° [6mm]	SMTC-560 SMTC-060	10mm				
		SMTC-1120 SMTC-1159	(.440) 12.19	(.440)	(.100)	(.440)	(.440) 12.19	(EIJA) TQFP 44	В	5.4° 3.000 1	SMTC-160 SMTC-860	(.40")	Long			
T		SMTC-013 SMTC-113	(.480) 12.70 (.500)	(.440) 11.56 (.455)	(.110) 3.80 (.150)	(.520) 12.70 (.500)	(.480) 11.56 (.455)	PLCC 28		· (111-71	SMTC-561 SMTC-061	15.75mm	Long			
		SMTC-116	12.70 (.500) 13.34	11.43 (.450) 12.32	3.80 (.150) 2.79	15.24 (.600) 13.34	13.97 (.550) 12.32	PLCC 32		9.PF [19m]	SMTC-161 SMTC-861	(.62")	J J			
	ե B	SMTC-1132 SMTC-0118	(.525) 15.49	(.485)	(.110) 2.79	(.525) 15.49	(.485) 14.48	TQFP 80 VQFP 100		·	SMTC-062 SMTC-162	22mm ( 86")	Long			
	<b>B2</b> →	SMTC-1118 SMTC-043	(.610) 16.51	(.570) 16.51	(.110)	(.610) 22.48	(.570) 22.48	(EIJA) QFP 100			SMTC-862	A	BLADE TYPE			
	0	SMTC-143 SMTC-014	(.650) 17.78	(.650) 16.76	(.130) 3.80	(.885) 17.78	(.885) 16.76	Rectangular PLCC 44		Depte	SMTC-0BL05 SMTC-1BL05 SMTC-8BL05	50 (20")	Short			
		SMTC-114 SMTC-117	(.700) 20.32 (.800)	(.660) 19.30 (.760)	3.80 (.150)	(.700) 20.32 (.800)	(.660) 19.30 (.760)	PLCC 52		,	SMTC-0BL10 SMTC-1BL10 SMTC-8BL10	00 10mm	Short			
		SMTC-118	25.27 (.995) 26.42	19.30 (.760) 26.42	3.80 (.150) 3.30	25.27 (.995) 26.42	19.30 (.760) 26.42	PLCC 68 QFP 100			SMTC-0BL15 SMTC-1BL15 SMTC-8BL15	50 15mm	Short			
	<b>►</b> 60"	SMTC-144	(1.040)		(.130)	(1.040) SMTC-	(1.040)	Square		1 dels primaria	SMTC-0BL25 SMTC-1BL25 SMTC-8BL25	50 25mm 50 (1.0")	Long			
00F				SMTC-0175 SMTC-1175 SMTC-8175				<u>          </u>	SMTC-0BL25 SMTC-0BL35 SMTC-1BL35 SMTC-8BL35	35mm	Long					
I	.045 .65* 16.5fmm			SMTC-5174 SMTC-0174 SMTC-1174 SMTC-8174			ONICAL	307 Street		SMTC-5172 SMTC-0172 SMTC-1172 SMTC-8172						
		5" <b>–</b>		SMTC-0167 SMTC-1167				0 × × C	15.24mm		SMTC SMTC	-5171 -0171				
	.08" 60°	)" <b>–</b>				SMTC-			ОН	0.65° 16.51mm   45° /		SMTC-1171 SMTC-8171				
	15.24				SMTC-0183 SMTC-1183			SMTC-1183				KNIFE	4.83mm .08" .65" .65" .16.51mn		SMTC SMTC SMTC	-0161
	.12" 60°	.60"			SMTC-8183 SMTC-0170 SMTC-1170			45' 45' 45' 5.84mm 45' 16.5'mm		SMTC SMTC SMTC	1173					
	.13" 7.78 3.3mm 17.78				9	SMTC- SMTC- SMTC-	0147 1147			0.20 45° 0.52¹ 13.2mm	}	STTC- STTC-				

<sup>5 = 500</sup> Series & 0 = 600 Series for temperature sensitive applications. 1 = 700 Series for most standard applications. 8 = 800 Series for Ceramic and high thermal demand applications.

# **Dual and Hoof Cartridge Tips**

The success of conduction soldering depends upon the availability and controlled flow of thermal energy into the connection during two critical phases – flux activation and intermetallic bond formation. Higher thermal demand applications such as microwave shields, heavy block type housing and tabbing, preheat applications, BGA removal as an alternative to convection, cell phone shields, and industrial lugs and leads require additional thermal energy during these critical phases.

To address these challenging applications, Metcal offers the MX-HPDC dual cartridge hand-piece with the MX-WHPDC workstand for use with the MX series power supplies, along with a new series of (5) SMTC dual-shaft cartridges. Dual shaft cartridges are available with 700 & 800 series heaters.





### **Systems Configuration & Upgrade Kits**

- MX-5200 power supply in dual-simultaneous mode to provide 40W of power to both heaters
- 2x MX-5200 power supplies to provide 80W of power to both heaters

Part Number	Description
MX-HPDC	Dual Cartridge Hand-Piece
MX-WHPDC	Workstand for Dual Cartridge Hand-Piece
MX-UK3	Upgrade Kit, MX-HPDC Hand-Piece & MX-WHPDC Workstand
SMTC-xCH75D	Dual Cartridge Chisel, 7.5mm
SMTC-xCH100D	Dual Cartridge Chisel, 10mm
SMTC-xCH150D	Dual Cartridge Chisel, 15mm
SMTC-xDRH75D	Dual Cartridge, Hoof, Drag, 7.5mm
SMTC-xCHB100D	Dual Cartridge Chisel, Bent, 10mm

### **Concave Hoof Cartridges**

Metcal is pleased to release our new Concave Hoof geometries to our family of rework cartridges.

The new cartridges consist of 2mm and 3mm geometrics in the SMTC and  $\mbox{SxP}$  series.

The concave hoof cartridges improve the drag soldering techniques as the concave face of the tip provides a reservoir of solder. These are ideal for drag soldering multi-lead devices.

2.00 11.6 11.6 12.0 12.0 12.0 12.0 12.0 12.0 12.0 12.0	SMTC-0185 SMTC-1185
3000 X 11.6000 (SMIC-X186)	SMTC-0186 SMTC-1186

# PTTC Tweezer Cartridges TATC Talon Cartridges

	PTTC TWEEZER CARTRIDGES	Compatible with: MX-500, MX-500 and MX-5200 Systems and MX-P Precision Tweezers hand-piece
	0.90"	PTTC-601 PTTC-701 PTTC-801
	0.016" 0.4mm	PTTC-701B PTTC-801B
ה ה ה	0.05' 16.5mm 0.05' 10.5mm 0.04' 1.1mm	PTTC-602 PTTC-702 PTTC-802
	0.65' 16.5mm 2.0mm	PTTC- <b>6</b> 03 PTTC- <b>7</b> 03 PTTC- <b>8</b> 03
	0.14* 0.48* 12.1mm 3.5mm	PTTC-608B PTTC-708B PTTC-808B
	0.25' 0.25' 0.7mm 0.25' 0.25' 0.7mm	PTTC- <b>6</b> 04 PTTC- <b>7</b> 04 PTTC- <b>8</b> 04
	0.28' 16mm -0.50' 12.7mm	PTTC- <b>6</b> 05 PTTC- <b>7</b> 05 PTTC- <b>8</b> 05
	0.28*22°20.5mm 0.7mm	PTTC- <b>6</b> 06 PTTC- <b>7</b> 06 PTTC- <b>8</b> 06
	0.28*	PTTC- <b>6</b> 07 PTTC- <b>7</b> 07 PTTC- <b>8</b> 07

12.45mm 02° 0.5mm 0.5mm 0.35mm	TATC-609
	TATC-601
.05" 1.27mm	TATC-608
2.54mm 2.54mm 40°— 10.16mm 2.55° 6.35mm	TATC- <b>6</b> 02
0.76mm 40° 10mm 10.93mm	TATC-605
.05** 1.27mm 15.75mm	TATC-603
.05" 1.27mm 20.57mm	TATC- <b>6</b> 04
0.3° 1.1° 27.94mm	TATC- <b>6</b> 06

6 = 600 Series for temperature sensitive applications. 7 = 700 Series for most standard applications. 8 = 800 Series for Ceramic and high thermal demand applications.

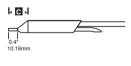
# **STDC Desolder Cartridges**

Compatible with: MX-500 MX-5000 and MX-5200 Systems, MX-DS1 Desoldering hand-piece All dimensions shown are in mm (inches)

STDC	<b>D</b> ESOLDER	<b>CARTRIDGES</b>
------	------------------	-------------------







Long Reach

	Α	В	С	TYPE
STDC-102	0.64	1.40	11.43	Standard
STDC-802	(.025)	(.055)	(.45)	
STDC-103	0.76	1.68	11.17	Standard
STDC-803	(.029)	(.066)	(.44)	
STDC-104	1.02	1.78	10.92	Standard
STDC-804	(.04)	(.07)	(.43)	
STDC-105	1.27	2.03	10.66	Standard
STDC-805	(.05)	(.08)	(.42)	
STDC-106	1.52	2.29	10.41	Standard
STDC-806	(.06)	(.09)	(.41)	
STDC-107	2.41	3.18	9.14	Standard
STDC-807	(.09)	(.12)	(.36)	
STDC-703L	0.76	1.68	21.33	Long
STDC-803L	(.03)	(.06)	(.84)	Reach
STDC-704L	1.02	1.79	21.08	Long
STDC-804L	(.04)	(.07)	(.83)	Reach
STDC-705L	1.27	2.03	20.82	Long
STDC-805L	(.05)	(.08)	(.82)	Reach

<sup>1 = 700</sup> Series (standard length) and 7 = 700 Series (long reach) for most standard applications. 8 = 800 Series for Ceramic and high thermal demand applications.

# **SSC Soldering Cartridges**

	SSC SOLDERING CARTRIDGES	Compatible with: Previous SP200 System and new MFR-116 MFR-1161 Systems with MFR-H6-SSC Hand-p								
CHISEL	04* 9.1mm	SSC-671A SSC- <b>7</b> 71A	NICAL	.01" .52" .25mm - 13.2mm -	SSC- <b>6</b> 90A SSC- <b>7</b> 90A					
Ö	04* 11mm 11mm	SSC-625A SSC-725A	00	.016" 19mm 1.75" 10.4mm	SSC-645A SSC-745A					
	.06° 10mm	SSC-638A SSC-738A		02" 11.4mm	SSC-622A SSC-722A					
	1.78mm	SSC- <b>6</b> 37A SSC- <b>7</b> 37A		0.51mm .45"	SSC- <b>6</b> 26A SSC- <b>7</b> 26A					
	9.9mm	SSC- <b>6</b> 72A SSC- <b>7</b> 72A			.51mm .73* 18.5mm	SSC- <b>6</b> 54A SSC- <b>7</b> 54A				
	.63° 16mm	SSC-642A SSC-742A		15.2mm	SSC- <b>6</b> 01A SSC- <b>7</b> 01A					
	1.78mm	SSC- <b>6</b> 70A SSC- <b>7</b> 70A		055° 1.4mm .590° 15mm	SSC- <b>6</b> 74A SSC- <b>7</b> 74A					
	1 99mm 99mm 1 2 5mm	SSC- <b>6</b> 36A SSC- <b>7</b> 36A	HOOF	17.8mm 11.7mm	SSC- <b>6</b> 67A SSC- <b>7</b> 67A					
	3.3mm 1	SSC-613A SSC-713A		.016° 17.8mm	SSC- <b>6</b> 39A SSC- <b>7</b> 39A					
	1-12° 3.0mm 65° 16.5mm	SSC-646A SSC-746A	KNIFE	18" 45" 16.25mm 4.5mm 45" 0.5mm	SSC-661A SSC-761A					
	21° 5.3mm  10mm  10mm  10mm	SSC- <b>6</b> 17A SSC- <b>7</b> 17A		4.5mm 45° 45° 45° 45° 45° 45° 45° 45° 45° 45°	SSC- <b>6</b> 73A SSC- <b>7</b> 73A					
BEVEL	.56"	SSC- <b>6</b> 47A SSC- <b>7</b> 47A								

<sup>6 = 600</sup> Series for temperature sensitive applications - 7 = 700 Series for most standard applications.

# **MFR-2200 Series Dual Output**

Simultaneous Soldering & Rework Systems



The MFR-2200 Series features dual output capability allowing users to select operation of one hand-piece or two hand-pieces **simultaneously**.

The MFR-2200 Systems below offer a choice of three hand-pieces, however two additional hand-pieces including the desoldering option are also available as upgrade kits (see pages 22 & 25).



Systems	MFR-PS2200 Power Supply	MFR-H1-SC2 Soldering Cartridge Hand-piece	MFR-H2-ST2 Soldering Tip Hand-piece	MFR-H4-TW Tweezer Hand-piece	WS1 Universal Soldering Workstand	MFR-WSPT Tweezer Workstand
Picture Reference		1	2	3		
MFR-2210	1	1			1	
MFR-2220	1		1		1	
MFR-2240	1			1		1
MFR-2211	1	2			2	
MFR-2222	1		2		2	
MFR-2241	1	1		1	1	1

# **NEW STYLE MFR Tip** and Cartridge Hand-pieces.



Slimmer grip for added comfort and handling.







# MFR-1100 Series Single Output

**Soldering & Rework Systems** 



The MFR-1100 Single Output Series is designed to minimize your training investment, maximize application solutions and increase productivity.

This Series is compact and **versatile** and can be used with either a soldering tip, cartridge or tweezers hand-piece. A shop air desoldering option is also available as an upgrade kit (see pages 22 & 25).



Systems	MFR-PS1100 Power Supply	MFR-H1-SC2 Soldering Cartridge Hand-piece	MFR-H2-ST2 Soldering Tip Hand-piece	MFR-H4-TW Tweezer Hand-piece	MFR-H6-SSC SSC Cartridge Hand-piece	WS1 Soldering Workstand	MFR-WSPT Tweezer Workstand	WS2 Soldering Workstand
Picture Reference		1	2	3	4	5		6
MFR-1110	1	1				1		
MFR-1120	1		1			1		
MFR-1140	1			1			1	
MFR-1160	1				1			1
MFR-1161	1	1			1	1		1

Note: The MFR-1160 replaces the Metcal SP200 Soldering System. The MFR-H6-SSC hand-piece accepts the same SSC cartridges.









# MFR-1100 & MFR-2200 Series

# **Soldering & Rework Systems**



MFR-2200 and MFR-1100 series



MFR-2200, MFR-1100 and MFR-1300 series (shown on page 14)

### **Key Features & Benefits**

- SmartHeat® Technology provides exceptional power for high thermal demand applications
- Single or Dual simultaneous outputs allow for single or dual hand-piece use
- Five hand-pieces available for increased application solutions for soldering, desoldering (upgrade kit) and rework on one system
- Each hand-piece has a comprehensive range of cartridges or tips for maximum flexibility
- Ergonomic hand-pieces for operator safety and comfort

### Other Accessories Available:

MFR-CA3 Coil Assembly for Tip Hand-piece (MFR-H2-ST	
WS1G Auto-sleep Workstand, Green	
MFR-PM70	Power Meter
AC-CP2	Cartridge / Tip Removal Pad
AC-BP Brass Pad (for Workstand) - Pack of 10	

# **Technical Specifications**

Power Supply	MFR-1100	MFR-2200
Ambient Operating Temperature	10 - 40°C (50°F - 104°F)	10 - 40°C (50°F - 104°F)
Maximum Enclosure Temperature	55°C (131°F)	55°C (131°F)
Input Line Voltage	100 - 240 VAC	100 - 240 VAC
Power Consumption	70 Watts maximum	130 Watts maximum
Input Line Frequency	50/60 Hz grounded circuit *	50/60 Hz grounded circuit *
Output Power	60 Watts at 22°C *	60 Watts at 22°C per output (2 outputs)*
Output Frequency	450 KHz	450 KHz
Power Cord (3-wire)	183 cm 18/3 SJT	183 cm 18/3 SJT
Dimensions (approx.) W x D x H	90mm (3.5") x 142mm (5.6")	170mm (7") x 200mm (8")
	x 197mm (7.8")	x 152.5mm (6")
Weight	2.3kg (5.05 lbs)	2.97 kg ( 6.55 lbs)
Surface Resistivity	10 <sup>5</sup> -10 <sup>9</sup> Ohms	10 <sup>5</sup> -10 <sup>9</sup> Ohms
Certification / Marking	cTUVus, CE	cTUVus, CE

### Soldering Handle and Coil Assembly

Tip-to-Ground Potential	<2 mV RMS	< 2 mV RMS
Tip-to-Ground Resistance	<2 ohms	<2 ohms
Idle Temperature Repeatability	± 1.1°C (2°F) in still air	± 1.1°C (2°F) in still air
Handle Cord Assembly Length	122 cm - burn proof, ESD safe	122 cm – burn proof, ESD safe
Connector	8-pin circular DIN	8-pin circular DIN
Workstand W x D x H	100 mm (4") x 200 mm (8")	100 mm (4") x 200 mm (8")
	x 100 mm (4")	x 100 mm (4")
Workstand Weight	0.69 kg (1.51 lbs)	0.69 kg (1.51 lbs)

<sup>\*</sup> RF SmartHeat Technology provides greater power. More details at www.metcal.com/smartheat

# MFR-1150 Single Output Soldering & Desoldering Systems with Venturi

The MFR-1150 Desolder System with Venturi Workstand provides a compact and easy shop air option.

### **Key Features & Benefits**

- Venturi workstand
- 2 in 1 Desolder hand-piece (Pistol or Pencil)
- MFR-H5-DS & MFR-WSDSX are compatible for use with all MFR systems (available under MFR-UK5 upgrade kit)
- Uses DxP desolder cartridges and replaceable coil assembly (MFR-HDCA)

Part No.	Description	
MFR-1150	Complete System	
Includes:		
MFR-PS1100	Power Supply	
MFR-H5-DS	Desolder hand-piece	
MFR-WSDSX	Workstand with venturi box for desolder hand-piece	
MFR-FTKIT	Fittings and air hose kit	
AC-TC	Desolder tip cleaner tool	





<b>Technical Specifications</b>
---------------------------------

reominear opcomeations	MFR-PS1100 Power Supply
Input Line Voltage	100-240 VAC
Power Consumption	70 Watts max.
Input Line Frequency	50/60Hz *
Output Power	60 Watts Max *
Output Frequency	450 KHz
Dimensions W x D x H	90mm x 200mm x 152.5mm (3.5" x 8" x 6")

\* RF SmartHeat Technology provides greater power. More details at www.metcal.com/smartheat

		14	100	-	
		1			
	-	1		2	
	1	1			
	-			War.	-
0-11-	-4!		1		

Collection chamber replacement

	MFR-1150 System
Idle Tip temperature stability	+/- 1.1°C (2°F) in still air
Ambient Operating Temperature	10 - 40°C (50 - 104°F)
Maximum Enclosure Temperature	55°C (131°F)
Tip to ground Potential	<2mV
Tip to ground resistance	<2 Ohms
Surface resistivity	10 <sup>5</sup> − 10 <sup>9</sup> Ohm
Approvals	cTUVus, CE



Remove grip for Pencil config.

MFR-H5-DS Desolder Hand-piece



**MFR-UK5 Upgrade Kit** Compatible with all MFR **Series Power Supplies** 

Power Cord (3-wire)	183cm (72")
Solder Hand-piece cable length	152 cm (60"), burn proof, ESD safe
Hand piece connector	8 pin power connector
	MFR-WSDSX Workstand
Input voltage	24V
Intput power	15W
Workstand dimensions	100mm x 200mm x 140mm (4" x 8" x 5.5")
Noise level	< 55 dB
Recommended Air pressure input	550kPa (80PSI) - Shop air only
Vacuum suction force	0.85 bar (25" Hg)

# MFR-1300 Dual Switchable Output

**Soldering & Desoldering Systems with Internal Air** 

The MFR-1300 Desoldering and Rework System features a innovative desoldering hand-piece and a power supply with an **internal pump** providing 0.7 bar of vacuum suction force making through-hole desoldering easy.

### **Key Features & Benefits**

- Self-contained powerful vacuum pump
- 2 in 1 ergonomic and flexible hand-piece
- Recyclable collection chamber with increased capacity
- Quick and easy change collection chamber
- Dual switchable output
- Powered by Smartheat® Technology
- ▶ Compatible with previous MFR Desolder range



Part No.	Description
MFR-1350	Desolder System with Internal Pump*
MFR-1351	Solder / Desolder System with Internal Pump**
Includes:	
MFR-PS1300	Power Supply
MFR-H5-DS	Desolder hand-piece*
MFR-H1-SC2	Solder Cartridge hand-piece*
MFR-WSDSU	Workstand for Desolder hand-piece*
WS1	Workstand for Solder hand-piece*





**Technical Specifications** 

<u> </u>	MFR-1350/51		
Input Line Voltage	100-240 VAC		
Input Line Frequency	50/60Hz		
Power Consumption	110 Watts max. (Power Supply MFR-PS1300)		
Output Power	60 Watts Max *		
Output Frequency	450 KHz *		
Idle Tip temperature stability	+/- 1.1°C (2°F) in still air		
Ambient Operating Temperature	10 - 40°C (50 - 104°F)		
Maximum Enclosure Temperature	55°C (131°F)		
Noise level	< 55 dB		
Vacuum suction force	0.7 bar (21in Hg at Vacuum pump at sea level)		
Power Cord (3-wire)	183cm (72")		
Desolder Hand-piece cable length	152 cm (60"), burn proof, ESD safe		
Solder Hand-piece cable length	122 cm (48"), burn proof, ESD safe		
Hand piece connector	8 pin power connector		
Tip to ground Potential	<2mV		
Tip to ground resistance	<2 Ohms		
Surface Resistivity	10 <sup>5</sup> – 10 <sup>9</sup> Ohms		
Approvals	cTUVus, CE		
Dimensions (approx.) W x D x H	170mm x 200mm x 152.5mm (7" x 8" x 6")		
Workstand dimensions	100mm x 200mm x 100mm (4" x 8" x 4")		

<sup>\*</sup> RF SmartHeat Technology provides greater power. More details at www.metcal.com/smartheat



Pencil



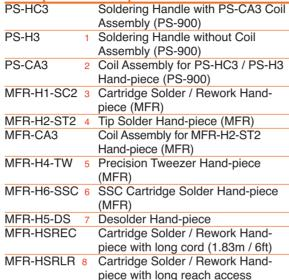
Pistol

# **Accessories and Spare Parts**

For MFR and PS Series

Hand-pieces and replacement coils





WS1G	12 Green Universal Auto Sleep
	Workstand
WS2G	Green Solder Workstand (PS-900)
WS1CG	Green Solder Rework Cradle
	Replacement for WS1 Workstand
WS2CG	Green Solder Rework Cradle
	Replacement for WS2 Workstand
AC-CK1	13 Green Identification Ring for OKi
	Cartridges (Pack of 50)
AC-CK3	Green Identification Ring for SSC
	Cartridges (Pack of 50)
AC-CK4	14 Green Identification Ring for OKi
	Tips (Pack of 50)

15 Soft Brass Brush

(Pack of 10)

16 Fume Extraction Kit

Cartridge and Tip Removal Pad

Interlocking / Mounting Kit

Power Meter for PS-900

Workstand (Pack of 10)

Power Meter for MFR Series

Yellow Sponge for WS1 Workstand

Yellow Sponge Round for WS2

**Lead-Free Process Identification** 

**Miscellaneous Accessories** 

AC-BRUSH

MFR-PM70

PS-PM900

AC-Y10

AC-YS4

AC-CP2

AC-FX1

AC-IK





MFR-WSDSCB

WS1	Universal Auto Sleep Workstand	
WS2	Round Auto Sleep Workstand	
WS2-NS 9	Solder Workstand (PS-900)	
MFR-WSPT 10	Non Sleeper Precision Tweezer	
	Workstand	
MFR-WSDSX 11	Venturi Workstand for Desolder	
	Hand-piece	

	Workstand
MFR-WSDSX 11	Venturi Workstand for Desolder
	Hand-piece
MFR-WSDSU	Non Sleeper Workstand for
	Desolder Hand-piece
WS1CB	Solder Rework Cradle Replacement
	for WS1 Workstand
WS2CB	Solder Rework Cradle Replacement
	for WS2 Workstand





Desolder Workstands
* for all rectangular MFR workstands

Replacement cradle for all MFR

Upgrade Kits	
MFR-UK1	Solder Cartridge Hand-piece
	(MFR-H1-SC2) and Workstand (WS1)
MFR-UK2	Solder Tip Hand-piece (MFR-H2-ST2)
	and Workstand (WS1)
MFR-UK4	Tweezer Cartridge Hand-piece (MFR-
	H4-TW) and Workstand (MFR-WSPT)
MFR-UK5	Desolder Hand-piece (MFR-H5-DS)
	and Workstand (MFR-WSDSX)
MFR-UK6	Solder Cartridge Hand-piece (MFR-H6-
	SSC) and Workstand (WS2)
MFR-H5-DS-C	Desolder Hand-piece (MFR-H5-DS)
	and Workstand cradle (MFR-WSDSCB)

<u> </u>	, , , , , , , , , , , , , , , , , , , ,
MFR-DC10	17 Disposable Collection Chamber for
	MFR-H5-DS (pack of 10)
MFR-DC100	Disposable Collection Chamber for
	MFR-H5-DS (pack of 100)
MFR-HDCA	18 Coil Assembly for MFR Desolder
	Hand-piece
MFR-PG	Replacement Pistol grip for
	MFR-H5-DS Hand-piece
AC-SK1	Seal Kit Collection Chamber
	(pack of 2)
AC-VP	Vacuum Port
AC-VL	ESD Air Hose
AC-VPF	Vacuum Port Filter (pack of 5)
LM-PS	Power supply for MFR-WSDSX
	with multi plug adapters
AC-TC	Desoldering Tip Cleaner Tool













# **PS-900 Production Soldering**



The PS-900 provides power and exceptional SmartHeat® thermal control in a **small benchtop footprint**.

### **Key Features & Benefits**

- ▶ SmartHeat® temperature control
- ▶ Ergonomic, lightweight handle
- ▶ Rugged cast aluminum housing
- Added plating thickness to tips
- Low cost, quick-change heater coil





Complete System
Power Supply
Hand-piece (PS-H3) and Coil Assembly (PS-CA3)
Workstand, Black
Economical and Affordable Chisel Solder Tip 1.5mm (.06")
ries Available:
Hand-piece only, NO PS-CA3 Coil Assembly
Coil Assembly for SxV Soldering Tips and CxV Blade Tips ONLY
Auto-sleep Workstand, Black
Auto-sleep Workstand, Green
Tip Removal Pad









### ONLY AVAILABLE ON PS-900 SYSTEM AND FOR USE WITH PHT TIPS

ONE! AVAILABLE ON 10 000 OTOTE III AND 1 ON OOL WITH THE		
PS-CA1	7	Coil Assembly for PHT Soldering Tips ONLY
PS-HC1		Hand-piece (PS-H3) and Coil Assembly (PS-CA1)
PS-H3	8	Hand-piece only, NO PS-CA1 Coil Assembly





# **PS-900 Production Soldering**

# **Technical Specifications**

Power Supply
--------------

Ambient Operating Temperature	10 - 40°C
Maximum Enclosure Temperature	65°C
Input Line Voltage	100 - 240 VAC
Power Consumption	90 Watts max.
Input Line Frequency	50/60 Hz *
Output Power	60 Watts max.*
Output Frequency	450 KHz
Output Frequency Power Cord (3-wire)	450 KHz 183 cm 18/3 SJT

<sup>\*</sup> RF SmartHeat Technology provides greater power. More details at www.metcal.com/smartheat



Colucting flatials and Coll Assembly			
Tip-to-Ground Potential	< 2 mV		
Tip-to-Ground Resistance	< 2 ohms		
Idle Temperature Repeatability	± 1.1°C in still air		
Handle Cord Assembly Length	122 cm – burn proof, ESD safe		
Connector	3-pin power connector		
Overall length (with tip)	230 mm (9.06") with standard tips		
Grip diameter	13 mm (0.51")		
Tip to grip	58 mm (2.28")		
Tip shaft diameter	8.0 mm (0.31")		
Tip length	82 mm (3.23") to 93 mm (3.66") (typical)		
Workstand W x D x H	105 x 175 x 90 mm (4.1" x 6.9" x 3.5")		



Tip Soldering Hand-Piece with PS-CA3 Coil Assembly

# PS-900-Solar



### **Key Features & Benefits**

- Superior photo voltaic tabbing and buss soldering
- ▶ SmartHeat reduces thermal stress on solar cells
- ▶ Reduces the likelihood of micro-cracking
- Produces a controlled, high quality solder joint
- Calibration-free system
- ▶ Specially designed STV-DRH440A hoof tip for high performance



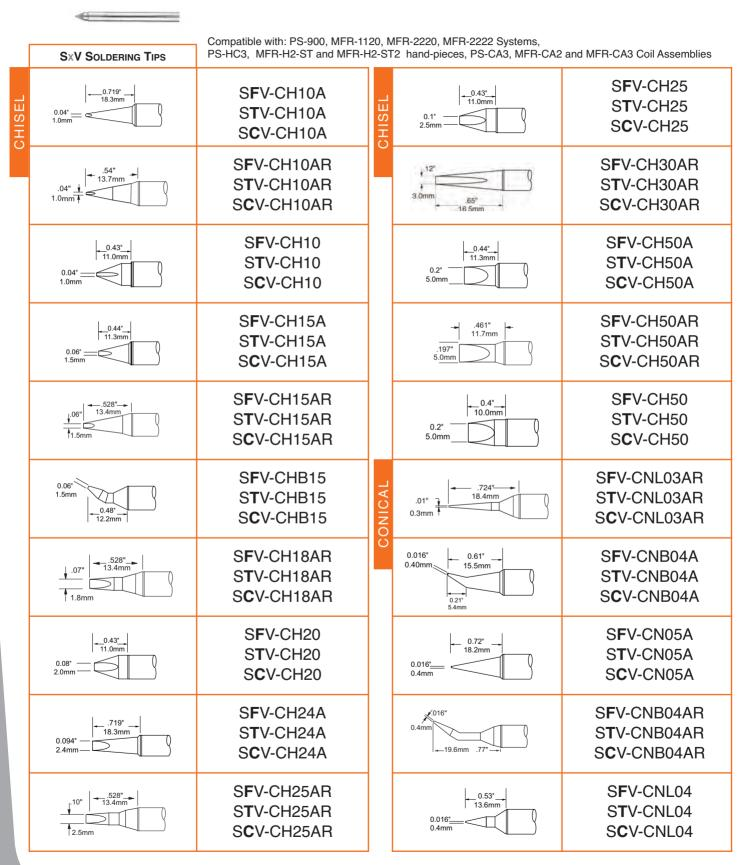




PS-900-Solar PS-PW900 Power Supply, PS-900-PC9 Hand-piece with long cord (274cm / 9ft) & PS-CA3 Coil Assembly, STV-DRH440A soldering tip, WS2-NS Workstand, AC-CP2 tip removal pad



# **SxV Soldering Tips**



**F** = FR4 / Fiberglass, for most standard applications **T** = Temperature Sensitive **C** = Ceramic for high thermal demand applications.

# **SxV Soldering Tips CxV Blade Tips**

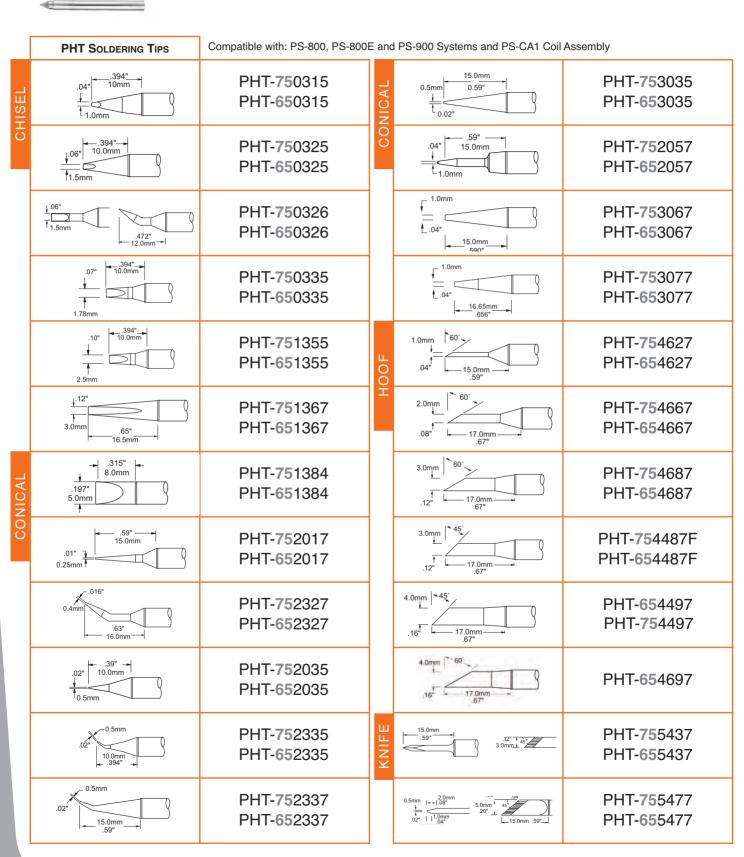
Compatible with: PS-900, MFR-1120, MFR-2220, MFR-2222 Systems, PS-HC3, MFR-H2-ST and MFR-H2-ST2 hand-pieces, PS-CA3, MFR-CA2 and MFR-CA3 Coil Assemblies SXV SOLDERING TIPS SFV-CN05AR 53" -13.7mm .02" STV-CN05AR 0.5mm SCV-CN05AR SFV-CN05 STV-CN05 0.02"<u>=</u> 0.5mm SCV-CN05 SFV-CNB05 0.51" 13.0mm STV-CNB05 0.02 SCV-CNB05 SFV-CNL10A 0.71" 18.0mm STV-CNL10A 0.04" SCV-CNL10A SFV-CNL10AR .59" 15.0mm STV-CNL10AR SCV-CNL10AR SFV-CNL10 \_\_0.51"\_\_ 13.0mm STV-CNL10 SCV-CNL10 SFV-CNL14 0.59" 15.0mm STV-CNL14 0.056" SCV-CNL14 SFV-DRH20 0.55" 14.0mm STV-DRH20 2.0mm SCV-DRH20 SFV-CNL20 0.59" 15.0mm STV-CNL20 0.08" SCV-CNL20 SFV-WV20 STV-WV20 SCV-WV20 SFV-DRK45A 2.4mm 0.095 STV-DRK45A SCV-DRK45A SFV-DRK50 2.4mm .095" 5.0mm + STV-DRK50 SCV-DRK50

OF	2.0mm 455 20.7mm 81"	S <b>F</b> V-DRH420AR S <b>T</b> V-DRH420AR S <b>C</b> V-DRH420AR
ЮН	0.10: 45° 2.5mm - 0.51° 13.0mm	SFV-DRH20CP STV-DRH20CP SCV-DRH20CP
	3.0mm 45°	S <b>F</b> V-DRH430AR S <b>T</b> V-DRH430AR S <b>C</b> V-DRH430AR
	25 25 25 25 25 25 25 25 25 25 25 25 25 2	S <b>T</b> V-DRH630AR S <b>C</b> V-DRH630AR
	0.137" 0.48" 12.2mm 3.47mm 10.079' 2mm	S <b>F</b> V-DRH420A S <b>T</b> V-DRH420A S <b>C</b> V-DRH420A
	0.14' 3.6mm	SFV-DRH30CP STV-DRH30CP SCV-DRH30CP
	20m 10m 10m 10m 10m 10m 10m 10m 10m 10m 1	S <b>F</b> V-DRH440R S <b>T</b> V-DRH440R S <b>C</b> V-DRH440R
	1337 4.22m	S <b>F</b> V-DRH640AR S <b>T</b> V-DRH640AR S <b>C</b> V-DRH640AR
	0.18" 45° 4.6mm - 0.51° - 13.0mm	S <b>F</b> V-DRH40CP S <b>T</b> V-DRH40CP S <b>C</b> V-DRH40CP
	0.187 0.52° 13.2mm 0.157° 4mm	S <b>F</b> V-DRH440A S <b>T</b> V-DRH440A S <b>C</b> V-DRH440A
	.12 T 3.5mm	S <b>F</b> V-DRK30AR S <b>T</b> V-DRK30AR S <b>C</b> V-DRK30AR
	18.7mm 1.8mm .07* 4.5mm 4 43	S <b>F</b> V-DRK45AR S <b>T</b> V-DRK45AR S <b>C</b> V-DRK45AR

CxV BLADE	TIPS			Α
,	CFV-BL10	) C <b>C</b> V-E	3L100	10mm (.40")
0.36" 9.1mm	C <b>F</b> V-BL25	60 C <b>C</b> V-B	L250	25mm (1")
*11111	CFV-BL35	60 C <b>C</b> V-B	L350	35mm (1.4")
A	C <b>F</b> V-BL40	00 C <b>C</b> V-B	L400	40mm (1.6")
	C <b>F</b> V-BL50	00 C <b>C</b> V-B	L500	50mm (2")

F = FR4 / Fiberglass, for most standard applications T = Temperature Sensitive C = Ceramic for high thermal demand applications.

# **PHT Soldering Tips**



75 = 750 Series for most standard applications - 65 = 650 Series for temperature sensitive applications

# **SxP Soldering & Rework Cartridges**

SXP SOLDERING & REWORK CARTRIDGES	Compatible with: MFR-1110, MFR	R-1161	, MFR-1351, MFR-2211, MFR-2241	Systems and MFR-H1-SC hand-piece
0.36* 9.2mm	S <b>F</b> P-CH10 S <b>T</b> P-CH10 S <b>C</b> P-CH10	ONICAL	0.016° 8.6mm 0.4mm	SFP-CN04 STP-CN04 SCP-CN04
SFP-CH15 STP-CH15	0.6° 0.016 0.4mm	S <b>F</b> P-CNB04 S <b>T</b> P-CNB04 S <b>C</b> P-CNB04		
	SCP-CH15 SFP-CHB15	0.016" 0.4mm	S <b>F</b> P-CNL04 S <b>T</b> P-CNL04 S <b>C</b> P-CNL04	
0.06° 12.04mm	S <b>T</b> P-CHB15 S <b>C</b> P-CHB15		0.2° 4.35mm	S <b>F</b> P-CN05 S <b>T</b> P-CN05
0.08° 1 2.0mm 1	S <b>F</b> P-CH20 S <b>T</b> P-CH20 S <b>C</b> P-CH20		0.02* 0.5mm	S <b>C</b> P-CN05 S <b>F</b> P-CNB05 S <b>T</b> P-CNB05 S <b>C</b> P-CNB05
0.08* 2.0mm	SFP-CHL20 STP-CHL20 S <b>C</b> P-CHL20		0.02 0.6mm	S <b>F</b> P-CNL06 S <b>C</b> P-CNL06
0.1" 10mm 0.1" 2.5mm	S <b>F</b> P-CH25 S <b>T</b> P-CH25 S <b>C</b> P-CH25	BEVEL	0.04* 1.0mm	S <b>F</b> P-BVL10 S <b>T</b> P-BVL10 S <b>C</b> P-BVL10
0.12° 3.0mm	S <b>F</b> P-CH30 S <b>T</b> P-CH30	00F	0.6° 15.21mm	S <b>F</b> P-DRH05 S <b>T</b> P-DRH05 S <b>C</b> P-DRH05
0.43"	S <b>C</b> P-CH30 S <b>F</b> P-CH35	エ	.039° —	S <b>F</b> P-DRH610 S <b>T</b> P-DRH610 S <b>C</b> P-DRH610
0.14* 3.5mm 	S <b>T</b> P-CH35 S <b>C</b> P-CH35		1.5mm 30° 16.5mm	SFP-DRH15 STP-DRH15
0.2" 7.6mm	S <b>F</b> P-CH50 S <b>T</b> P-CH50 S <b>C</b> P-CH50		0.65"	S <b>C</b> P-DRH15 S <b>F</b> P-DRH615 S <b>T</b> P-DRH615
2:00 11.8-12.00 (SNP-WV20)	STP-WV20 SFP-WV20 SCP-WV20		0,14* 3.5mm	S <b>C</b> P-DRH615 S <b>F</b> P-DRH35 S <b>T</b> P-DRH35 S <b>C</b> P-DRH35
3.00 11.6- 3000 K   11.6000 (\$500-90030)	STP-WV30 SFP-WV30 SCP-WV30	KNIFE	0.2° 5.0mm	S <b>F</b> P-DRK50 S <b>T</b> P-DRK50 S <b>C</b> P-DRK50

F = FR4 / Fiberglass, for most standard applications T = Temperature Sensitive C = Ceramic for high thermal demand applications.

# **RxP Rework Cartridges**

Compatible with: MFR-1110, MFR-1161, MFR-1351, MFR-2211, MFR-2241 Systems, MFR-H1-SC and MFR-H1-SC2 hand-pieces. All dimensions shown are in mm (inches) RXP REWORK CARTRIDGES Α В D **SMT TYPE** 36" 9.14mm RFP-BL1 10 .02" -BLAD RCP-BL1 0.5mm (0.41)RFP-BL2 15.6 RCP-BL2 (0.62)RFP-BL3 22.1 RCP-BL3 (0.87)RFP-DL1 5.18 3.22 10.16 Tunnel LUNNE RCP-DL1 (0.204)(0.127)SOIC-14-16 (0.40)RFP-DL2 4.32 2.29 Tunnel 5.18 RCP-DL2 (0.204)SOIC-8 (0.17)(.09)RFP-DL3 Tunnel 6.86 11.15 2.29 RCP-DL3 SOIC-16 (.270)(0.44)(.09)RFP-SL1 2.34 0805 Chip В 1.37 1.78 RCP-SL1 (.054)(.07)Package (.092)SLOT RFP-SL2 3.48 1.63 1.78 1206 Chip RCP-SL2 Package (.137)(.064)(.07)Α **A2** D В B2 **SMT TYPE** 12.70 11.43 3.81 15.24 13.97 RFP-QD4 PLCC 32 RCP-QD4 (.500)(.450)(.150)(.600)(.550)RFP-QD6 17.78 16.76 3.81 17.78 16.76 PLCC 44 RCP-QD6 **A2** (.700)(.660)(.150)(.700)(.660)RFP-QD7 25.27 24.38 5.59 25.27 24.38 PLCC 68 RCP-QD7 (.995)(.960)(.220)(.960)(.995)20.32 19.30 20.32 RFP-QD10 3.81 19.30 PLCC 52

**F** = FR4 / Fiberglass, for most standard applications **T** = Temperature Sensitive **C** = Ceramic for high thermal demand applications.

(.800)

13.34

(.525)

16.13

(.635)

16.51

(.650)

(.760)

12.32

(.485)

16.13

(.635)

16.51

(.650)

(.150)

2.79

(.110)

3.30

(.130)

3.30

(.130)

(.800)

13.34

(.525)

16.13

(.635)

22.48

(.885)

(.760)

12.32

(.485)

16.13

(.635)

22.48

(.885)

TQFP 80

QFP 44

**QFP 100** 

RCP-QD10

RFP-QD15

RCP-QD15

RFP-QD19

RCP-QD19

RFP-QD20

RCP-QD20

В

**B2** 

0

# TxP Tweezer Cartridges DxP Desoldering Tips

	TXP TWEEZER CARTRIDGES	Compatible with: MFR-1140, MFR-2240, MFR2241 Systems and MFR-H4-TW hand-piece	
ADE	0.7 fem — 557 0.7 fem — 14mm	T <b>F</b> P-BLP1 T <b>T</b> P-BLP1 T <b>C</b> P-BLP1	1.0mm x 14mm (.04" x .55")
BLA	0.75° 150° 14mm 100° 100° 100° 100° 100° 100° 100° 10	T <b>F</b> P-BLP2 T <b>T</b> P-BLP2 T <b>C</b> P-BLP2	2.0mm x 14mm (.08" x .55")
	.015" 19.1mm	T <b>F</b> P-CNP1 T <b>T</b> P-CNP1 T <b>C</b> P-CNP1	Conical 0.4mm x 19.1mm (.015" x .75")
HEAVY DUTY	0.028° 0.57mm 0.055° 1.4mm		Α
		T <b>F</b> P-BLH40 T <b>T</b> P-BLH40 T <b>C</b> P-BLH40	6.35mm (.25")
		T <b>F</b> P-BLH50 T <b>T</b> P-BLH50 T <b>C</b> P-BLH50	16mm (.62")
		T <b>F</b> P-BLH60 T <b>T</b> P-BLH60 T <b>C</b> P-BLH60	20.5mm (.81")
		T <b>F</b> P-BLH70 T <b>T</b> P-BLH70 T <b>C</b> P-BLH70	28mm (1.1")

Compatible with: MFR-1150, MFR-1350, MFR-1351 systems with MFR-H5-DS hand-piece and previous MFR-DSX, -DSI, -SDX, -SDI Systems with MFR-HDS hand-piece. All dimensions shown are in mm (inches)

# DXP DESOLDERING TIPS B 5.54mm 0.218" Standard 12.80mm 0.503" Long Reach

	Α	В	TYPE	
DFP-CN2	0.64	1.78	Standard	
DCP-CN2	(.025)	(.070)		
DFP-CN3	0.76	2.03	Standard	
D <b>C</b> P-CN3	(.030)	(.080.)		
DFP-CN4	1.02	2.28	Standard	
D <b>C</b> P-CN4	(.040)	(.090)		
DFP-CN5	1.27	2.64	Standard	
DCP-CN5	(.050)	(.104)	Stanuaru	
DFP-CN6	1.52	2.84	Standard	
DCP-CN6	(.060)	(.112)	Stanuaru	
D <b>F</b> P-CN7	2.41	3.63	Standard	
D <b>C</b> P-CN7	(.095)	(.143)		
DFP-CNL3	0.76	2.03	Long Reach	
D <b>C</b> P-CNL3	(.030)	(.080.)		
D <b>F</b> P-CNL4	1.02	2.28	Lang Dagah	
D <b>C</b> P-CNL4	(.040)	(.090)	Long Reach	
D <b>F</b> P-CNL5	1.27	2.64	Long Reach	
D <b>C</b> P-CNL5	(.050)	(.104)		

F = FR4 / Fiberglass, for most standard applications T = Temperature Sensitive C = Ceramic for high thermal demand applications.

# **Convection Rework Overview**

# **SYSTEMS SERIES**

# MODULAR SYSTEMS



MRS-1200 SRS Scorpion Rework System



**APR Scorpion Rework Systems** 

F O R

M E C

) |

M

# **HANDHELD SERIES**

# PRE-HEATERS



**PCT-1000 Programmable Pre-Heater** 

PCT-100 Pre-Heater

DIGITAL

ANALOG

# **Convection Rework Overview**

# SEMI-AUTOMATED SYSTEMS







**APR-5000-XLS Rework Systems** 

Т 0 0

#### ONVECTION 0







HCT-1000 Programmable Convection Tool NEW HCT2-120 Hot Air Pencil

**HCT-900 Convection Tool** 

DIGITAL

ANALOG

The Scorpion Advanced Package Rework System ensures both accurate component placement and custom tailored reflow profiles in one user friendly, single platform rework system.

The challenges of array package rework, and the inability to easily inspect placement accuracy, call for a solution that allows for simultaneous viewing of Printed Circuit Board pads and component balls for accurate placement.

The Scorpion Rework System fills this need with quick, accurate placement through the use of an all new vision system employing dual image overlay technology. This new vision system features LED lighting both top and bottom for shadow-free component visualization and component alignment. The HD camera is ready to go out of the box.

The two-head design allows the Scorpion Rework System to be tailored to the users specific rework needs and allows precision alignment of the smallest BGAs, QFNs and Micro SMDs with the highest accuracy. The open-ended board holder fits a wide variety of large, small and odd-shaped boards while allowing precise positioning over the patented dual subzone preheater.

The standard auto-profile mode ensures fast and easy profile creation with a minimum of setup time. By selecting your temperature targets any operator can quickly and accurately create reflow profiles for a wide variety of boards, and then save them in memory for future use.

Source temperatures and time intervals can be modified "On-the-Fly", eliminating the need to wait for the current profile to terminate before modifications can be made. Precise solder joint temperatures are measured and displayed on a real time graphical display, thus providing the necessary data to accurately and easily establish the optimum reflow profile for each particular application within minutes.

# **Systems**

# APR-1200A-SRS Scorpion Advanced Package Rework System



# APR-1200-SRS Scorpion Rework System, SmartPlace Technology & Precision Placement Package



# **Upgrade Kits**

# APR-SRS-UK1 Precision Placement Package

# APR-SRS-UK2 Contactless IR Sensor

# APR-SRS-UK3 Side-view Camera

(see details on page 38)



# **Hardware Features**

- Desktop sized
- 2800W dual zone preheater with 550W top heater
- Single phase 208-240VAC, 50/60Hz, 13A
- Modular design allows customers to customize the unit to meet their needs
- A 343mm (13.5") x open-ended PCB holder with micrometer adjustment
- Mechanical X and Z axis movement on linear bearings for long-life and minimal maintenance
- Component is retracted automatically at the end of reflow when removing parts
- Linux-based integral computer
- External USB for file transfer
- High definition SmartPlace vision system which uses dual CMOS sensors to assist in the placement of components and requires no calibration
- Optional Precision Placement Head for ultra fine pitch components with placement accuracy of .038mm (0.0015") (APR-SRS-UK1)
- Contactless IR sensor for auto start at pre-determined temperatures (APR-SRS-UK2)
- New side-view camera for increased reflow visibility (APR-SRS-UK3)

# **Software Features**

- Auto-Profiling
- On the fly profile management of target set points, adding and subtracting time zones, and profile measurement points
- Real time graphical display of solder joint temperatures
- Internal storage of profile data with expansion and transfer via a USB flash drive
- Graphics-based user interface for simple operation
- Simple heater calibration
- Password protection for operators and engineers

# **Smartplace Technology Vision System Features**

- Dual, full color HD camera
- Synchronized 50x zoom
- 45mm x 45mm (1.77" x 1.77") viewing area
- Selectable camera views
- Diffused LED lighting for shadow-free component alignment


# **Operations Features**

- Uses existing APR-5000 Series reflow and vacuum nozzles
- Precision Placement head uses pick and place machine nozzles
- Small footprint, 457mm x 559 mm x 660mm (18" x 22" x 26")
- Made in the USA










# **Upgrade Kits**

#### **APR-SRS-UK1** Precision Placement Head

For placement accuracy to 0.0015" (.038mm)

Also included with kit: **UBS-SRS Under Board Support** PNZ-07 Vacuum Pick-Up Nozzle, 0.7mm O/D PNZ-24 Vacuum Pick-Up Nozzle, 2.4mm O/D PNZ-60 Vacuum Pick-Up Nozzle, 0.5 Component PNZ-AD Nozzle Adaptor for Fine Placer Head



#### **APR-SRS-UK2 Contactless IR Sensor**

Features a remote temperature sensor to ensure repeatability



# **APR-SRS-UK3 Side-view Camera**

Facilitate visibility of reflow



nded

12")

TUV German standards, CE

### **TECHNICAL SPECIFICATIONS**

•			# R 4 H
Input Voltage 208-240VAC, 50/60Hz, 13 Amp Single Phase		Component Han	dling
Power Consumption	·	Max. Size	45mm x 45mm (1.77" x 1.77")
System Total	2800W	Min. Size	0.51mm x 0.25mm (0.020" x 0.010")
Pre-Heater Inner Zone*	900W	Max. Weight	55 g (1.94 oz)
Outer Zone* Reflow Heater	1800W 550W	PCB Handling C	· · · · · · · · · · · · · · · · · · ·
	* both heaters can be used at the same time		343mm (13.5") x open-ende 6mm (0.25")
Closed-Loop Control (Thermoc	Temperature Control Type  Closed-Loop Control (Thermocouple)		305mm x 305mm (12" x 12")
Maximum Source Temperature		Vision  May Field of View	45mm v 45mm (1 77" v 1 77")
Reflow Head Pre-Heater (Inner/Outer)	400°C (752°F) 350°C (662°F)	System	45mm x 45mm (1.77" x 1.77")
Airflow Control Supply Operating Temperature	Pre-Set to 8, 16 & 24/min 24V DC Blower 5°C (41°F) to 40°C (104°F)	Dimensions W x D x H	457mm x 559mm x 660mm (18" x 22" x 26")
Maximum Relative humidity	80% at 31°C (88°F) decreasing linearly to 50% at 40°C (104°F)	Weight System Warranty	63.5kg (140 lbs) One-year parts & labor
Maximum Altitude Pollution Degree	2000m (6500 ft) 2 per IEC 644	Approvale	90 days heaters & lamps

Insulation category

Approvals

# **Accessories**

### Included with APR-1100-SRS and APR-1200-SRS

FSL-SRS-3	Long spring PCB Finger 3mm (Pack 3)
FSS-SRS-3	Short spring PCB Finger 3mm (Pack 3)
AC-TC-40-36	Thermocouple, 40 Gauge (qty 3)
VNZ-ORINGK	O-Ring Kit (assortment, qty 5 for each of the 4 sizes)
SRS-OVK	Optical Verification Kit
VNZ-12	Vacuum Pick-Up Nozzle,12mm, Reflow Head
VNZ-08	Vacuum Pick-Up Nozzle, 8mm, Reflow Head
VNZ-05	Vacuum Pick-Up Nozzle, 5mm, Reflow Head
VNZ-01	Vacuum Pick-Up Nozzle, 1mm, Reflow Head
AC-RP	Nozzle Removal Pad
20987	CSP Adjustable V Block
19782	BGA Adjustable V Block
KAP-100	Pre-cut Kapton Tape (qty 100)
UBS-SRS	Under Board Support



PNZ-07	Vacuum Pick-up Nozzle, 0.7mm O/D
PNZ-24	Vacuum Pick-up Nozzle, 2.4mm O/D
PNZ-60	Vacuum Pick-up Nozzle, 0.5 Component
PNZ-AD	Nozzle adapter for Precision Placement Head

## **Optional Accessories**

FSL-6MM-SRS-3	Long PCB fingers, 6mm clip (pack of 3)
FSS-6MM-SRS-3	Short PCB fingers, 6mm clip (pack of 3)
SRS-AK	Accessories Kit
VAC-P100	Vacuum assist plate kit (pack of 100)
VNZ12-ORING	12mm O-Rings (pack of 50)
VNZ08-ORING	8mm O-Rings (pack of 50)
VNZ05-ORING	5mm O-Rings (pack of 50)
VNZ-005	Vacuum Pick-up Nozzle, 0.5mm O/D, 10mil hole
PF-1	Solder Paste/Flux Prep Plate
SRS-CALKIT	Thermal Calibration Kit
APR-VRT	Vacuum Nozzle Removal Tool
TF-AT-SRS	Tape Feeder, Adjustable
AC-MAG30X	Magnifier

### Reflow Nozzles & other accessories - See pages 42-44

The Scorpion system accepts the full range of APR and QX series reflow nozzles. Flux transfer plates and solder paste plates are available to ensure repeatable process control during the replacement operation.

NEW PNZ PLACEMENT NOZZLES TIPS AND RUBBER TIPS - See page 42





**VNZ** Nozzles



CSP / BGA Adjustable V Block



**Under Board Support** 



Accessories Kit



NZA Nozzles

# APR-5000-XL/XLS Advanced Package Rework System

The APR-5000-XL Advanced Package Rework System provides board capability with small board precision. This system performs precise, cost effective rework of the widest range of PCBs and component types, from large boards up to 24.5" x 24.5" (622mm x 622mm) to components down to 0.020" x 0.010" (0.5mm x 0.25mm).

The flexible APR-5000-XL System incorporates dual stage pre-heaters and has the thermal capacity and control to execute precise profiles of both large and small PCBs, delivering uniform temperature control horizontally, across the surface of PCBs up to 0.25" (6.35mm) thick, and vertically between the die and ball of the reworked component.

Motorized X,Y, Z adjustments speed placement and help ensure process repeatability. In addition, motorized Theta axis provides 360° rotation to simplify component orientation. Together, these advanced controls reduce operator fatigue, improve placement accuracy and provide process repeatability.

Featured on the APR-5000-XL Advanced Package Rework System is an innovative Split Vision System, which allows operators to view the opposite corners of a component, including splitting on rectangular components, with the necessary magnification to make its placement and registration fast and accurate.



#### **Features**

- New dual simultaneously operating subzones provides additional power for faster and safer rework operations.
- New software enables fast and easy profiling
- New dual subzone design speeds up the process while allowing the operating temperatures to remain lower protecting the component and PCB

# **Key benefits**

- Increased Productivity
- Precise thermal control across critical assembly regions
- Reduction of rework cycle time protects the component under rework from thermal damage.
- Better management of the narrow lead-free process window without reaching excessive peak temperatures that damage components, connectors, other solder joints and the PCB substrate



APR-5000-XLS System configurations and technical specifications on pages 44-45

# **Accessories**

# **Component Stenciling Templates**

Metcal has designed a unique tool, Component Stenciling Templates, for printing on the underside of components. This easy procedure is designed for use on PBGA, CBGA, CSP balled devices as well as Land Grid Array (LGA) components. This is an ideal process for small components and situations where traditional stencil access is limited by the close proximity of adjacent components.

## **Dip Transfer**


This process involves dipping a component into gel flux, depositing an exact amount of flux. This process is quick, consistent and clean, and negates the need to clean after reflow. Available for both solder balled and leaded devices. All kits are supplied with a metal spatula. Ideally select a dip plate that is half the diameter of the solder balls on components.


### **Tape Feeder**

Picking up small surface mount components with tweezers is not practical and may damage the component. This is a unique way of presenting small components to a rework machine.

#### **Nozzles**

A comprehensive range of standard reflow nozzles available to suit the most common array packages is available. The reflow nozzle works with vacuum pickup. The tweezer nozzle works with devices with limited pick up area or multilayer structure by providing mechanical tweezer action pickup instead of vacuum pickup e.g. PoP, sockets, connectors, inductors, potentiometers and throughhole components.









# **Nozzles Tips & Rubber Tips**

# **Placement Nozzle Tips**

The new Precision Nozzles (PNZ) are for use with the Scorpion Precision Placement Head. These stainless steel nozzles are precision machined to ensure a secure vacuum connection with a variety of surface mount components

Part No.	DESCRIPTION	COMPONENTS
PNZ-001	Nozzle (0.03mm Ceramic)	01005
PNZ-03	Nozzle (0.013")	0201, 0402
PNZ-05	Nozzle with taper (0.018")	0402, 0603, 0805, 1206
PNZ-07	Nozzle (0.028")	0402, 0805, 1206
PNZ-07C	Nozzle ESD Compliant (0.028")	0400 0005 4000
PNZ-07C-ORING	Seal for PNZ-07C Nozzle, (Pack of 10)	0402, 0805, 1206
PNZ-10	Nozzle (0.039")	0805, 1206, 1210
PNZ-10C	Nozzle, ESD Compliant (0.039")	0805, 1206, 1210
PNZ-14	Nozzle (0.055")	1210, 1812, 1825
PNZ-24	Nozzle (0.094")	1812, 1825, SOT 89, SOMIC16+, SOIC 8+, PLCC 20
PNZ-36	Nozzle (0.141")	SOIC8+, PLCC18+, SOLIC16+
PNZ-36C	Nozzle, ESD Compliant (0.141")	
PNZ-36C-ORING	Seal for PNZ-36C Nozzle, (Pack of 10)	SOIC8+, PLCC18+, SOLIC16+
PNZ-50	QE Nozzle (0.5")	>.50"components, QFP's
PNZ-60	QF Nozzle (0.5")	>.50"components, QFP's
PNZ-70	Nozzle, ESD Compliant (0.5")	>.50"components, QFP's
PNZ-80	Nozzle, ESD Compliant, V-RING (0.5")	>.50"components, QFP's
PNZ-LED	Nozzle, LED	Lumileds Rebel, RebelES LEDs

# **Placement Nozzle Adaptor**

PNZ-AD	Placement Head Z-axis adapter
PNZ-AD-ORING	Placement Head Z-axis. Adapter O-ring (Pack of 10)



## **Replaceable Rubber Tips**

The RT10 rubber tip, used with the Scorpion fine placement head, offers outstanding quality and performance features. The pick-up tip has a relieved tip surface, which minimizes surface contact with the component. Precision tolerances of +/-0.025 to 0.050mm ensure a repeatable setup when changing tips, while embossed code numbers help line personnel with identification and control. Together with proprietary ultra-pure and antistatic rubber, the RT10 tip is ideal for component attachment.

PNZ-RT10-7XX	ESD Compliant Nozzle Body and (1) ESD Tip
PNZ-RT10-7XXT	RT10 Replaceable ESD Rubber Tip Only
PNZ-RT10-BODY	ESD Compliant Nozzle, Body Only






Part No. Body + Tip	Part No. Tip Only	X in	T in	ID in	X mm	T mm	ID mm
PNZ-RT10-700	PNZ-RT10-700T	0.025	0.010	0.004	0.635	0.266	0.101
PNZ-RT10-701	PNZ-RT10-701T	0.030	0.007	0.023	0.75	0.17	0.58
PNZ-RT10-702	PNZ-RT10-702T	0.039	0.010	0.029	1.00	0.25	0.75
PNZ-RT10-703	PNZ-RT10-703T	0.049	0.013	0.036	1.25	0.32	0.93
PNZ-RT10-704	PNZ-RT10-704T	0.059	0.012	0.047	1.50	0.30	1.2
PNZ-RT10-705	PNZ-RT10-705T	0.069	0.012	0.057	1.75	0.30	1.45
PNZ-RT10-706	PNZ-RT10-706T	0.079	0.012	0.067	2.00	0.30	1.7
PNZ-RT10-707	PNZ-RT10-707T	0.089	0.012	0.077	2.25	0.30	1.95
PNZ-RT10-708	PNZ-RT10-708T	0.098	0.012	0.086	2.50	0.30	2.2
PNZ-RT10-709	PNZ-RT10-709T	0.118	0.016	0.102	3.00	0.40	2.6
PNZ-RT10-710	PNZ-RT10-710T	0.138	0.016	0.122	3.50	0.40	3.1
PNZ-RT10-711	PNZ-RT10-711T	0.157	0.016	0.141	4.00	0.40	3.6
PNZ-RT10-712	PNZ-RT10-712T	0.177	0.016	0.161	4.50	0.40	4.1
PNZ-RT10-713	PNZ-RT10-713T	0.197	0.016	0.181	5.00	0.40	4.6

# **Nozzles & Kits**

Part No.	DESCRIPTION
BRP-KIT-LGA100-04	Full kit (3pcs) w/ base fixture, pattern & body plates for LGA100-0.4mm (also incl. clamp & squeegee)
BRP-KIT-BASE	BRP kit base fixture only
BRP-KP-LGA100-04	Kit plates (2pcs), pattern and body plates only (minus base) for LGA100-0.4mm
BST-256-100	Standard BST plate, clamp & squeegee, PBGA 256, 1.0mm pitch
BST-256-127	Standard BST plate, clamp & squeegee, PBGA 256, 1.27mm pitch
BST-388-127	Standard BST plate, clamp & squeegee, PBGA 388, 1.27mm pitch
TF-AT-SRS	Tape Feeder, Adjustable - TF-AT-SRS
NZA-490-490*	APR Reflow Nozzle 49mm x 49mm
NZA-450-450	APR Reflow Nozzle 45mm x 45mm
NZA-400-400*	APR Reflow Nozzle 40mm x 40mm
NZA-350-350*	APR Reflow Nozzle 35mm x 35mm
NZA-300-300	APR Reflow Nozzle 30mm x 30mm
NZA-270-270	APR Reflow Nozzle 27mm x 27mm
NZA-250-290	APR Reflow Nozzle 25mm x 29mm
NZA-230-230*	APR Reflow Nozzle 23mm x 23mm
NZA-280-150	APR Reflow Nozzle 28 mm x 15 mm
NZA-200-200**	APR Reflow Nozzle 20 mm x 20 mm
NZA-180-180***	APR Reflow Nozzle 18 mm x 18 mm
NZA-150-150**	APR Reflow Nozzle 15 mm x 15 mm
NZA-130-130***	APR Reflow Nozzle 13 mm x 13 mm
NZA-100-100***	APR Reflow Nozzle 10 mm x 10 mm
NZA-080-095***	APR Reflow Nozzle 8 mm x 9.5 mm
NZA-080-080**	APR Reflow Nozzle 8 mm x 8 mm
NZA-060-060***	APR Reflow Nozzle 6 mm x 6 mm
NZA-030-ROUND	APR Reflow Nozzle 3mm ID round
NZA-TW-180-180	APR Tweezer Nozzle 18mm x 18mm
NZA-TW-150-150	APR Tweezer Nozzle 15 mm x 15 mm
NZA-TW-130-130	APR Tweezer Nozzle 13 mm x 13 mm
NZA-TW-100-100	APR Tweezer Nozzle 10 mm x 10 mm
NZA-TW-080-080	APR Tweezer Nozzle 8 mm x 8 mm
NZA-TW-060-060	APR Tweezer Nozzle 6 mm x 6 mm
NZA-555-555-CGA	APR Reflow Nozzle 55.5mm x 55.5mm (column grid array nozzle)
NZA-470-470-CGA	APR Reflow Nozzle 47mm x 47mm (column grid array nozzle)
NZA-355-455-CGA	APR Reflow Nozzle 35.5mm x 45.5mm (column grid array nozzle)
NZA-350-350-CGA	APR Reflow Nozzle 35mm x 35mm (column grid array nozzle)
DTP-BGA	Set of 3 plates, apertures 28, 35 & 45mm, depth 0.012" (0.30mm) used for 1.27mm pitch
DTI-BOX	30 Mil BGA balls (.76mm)
DTP-CSP	Set of 3 plates, apertures 10, 16 & 21mm, depth 0.006" (0.15mm) BGA/CSP used for BGAs with
D11-001	12 Mil balls (.3mm dia)
DTP-40-8	8 Mil dip plate standard for 1mm pitch BGA with 20 Mil balls 0.02" (0.5mm)
DTBK-USMD	Kit, uSMD Flux Transfer Blocks, set of 2 blocks, depth 0.003" (0.08mm) and 0.004" (0.10mm) used for
רואוס מיאים יים	solder balls 6-8 Mil (.15-2mm dia)
DTBK-FC	Kit, Flip Chip Flux Transfer Blocks, set of 2 blocks, depth 0.001" (0.025mm) and 0.002" (0.051mm)
APR-NK	APR-5000 Nozzle Kit (*Includes 1 of each *** 1 included in both kits)
APR-NK-CSP	APR-5000 Nozzle Kit ( includes 1 of each 1 included in both kits)  APR-5000 CSP and Micro SMD Nozzle Kit (**Includes 1 of each 1 included in both kits)
7.1. TT TWIC 001	711 11 0000 COT WIND INITIAL TAIL ( III DIGGES TO GOOT THE DOLLING)







# **APR-5000-XL/XLS Part Numbers**

Part No.	SYSTEMS DESCRIPTION	
APR-5000-XLS-ML	200-240 VAC Advanced Package Rework System with Split Vision	
APR-5000-XL-ML	200-240 VAC Advanced Package Rework System	
Systems will be configured with o	desktop PC and monitor.	
Systems Include		
VNZ-19	Vacuum Pick-Up Nozzle 19mm O/D	
VNZ-12	Vacuum Pick-Up Nozzle 12mm O/D	
VNZ-08	Vacuum Pick-Up Nozzle 8mm O/D	
VNZ-05	Vacuum Pick-Up Nozzle 5mm O/D	
VNZ-03	Vacuum Pick-Up Nozzle 3mm O/D (2.39mm / .094" internal & 3.17mm / .128" external)	
VNZ-01	Vacuum Pick-Up Nozzle 1mm O/D (.76mm / .03" internal & 1.56mm / .06" external)	
VNZ-005	Vacuum Pick-Up Nozzle 0.5mm OD (.25mm / .010" internal & 1.02-0.76mm / .0403" external)	
FSS-APR	PCB Support Finger Short (8 included)	
FSL-APR	PCB Support Finger Long (4 included with APR-5000, 8 with APR-5000-XLS/XL)	
UBS-APR-XL	Under Board Support	
APR-TC5	Color Fine Gauge Thermocouples (includes 5)	
19782	Adjustable BGA Centering Nest	
20987	Adjustable CSP Centering Nest	
20534	Squeegee Blade Holder for Printing	
SOFT-APR-5000-XL	Installation Software	
APR-XL-PHNK	Preheater Nozzle Kit includes: Software, Preheater Nozzle 50mm, Preheater	
	Nozzle 45mm, Preheater Nozzle 35mm, Preheater Nozzle, Base	
Optional Accessories		
FS-APR-2	PCB Support Finger Short (Pack of 2)	
FS-APR	PCB Support Finger Short (4 included)	
FL-APR-2	Large PCB Support Finger Long for PCBs from 2.2mm to 6mm (Pack of 2)	
FSL-APR-2	PCB Spring Support Finger Long (Pack of 2)	
FSS-APR-2	PCB Spring Support Finger Short (Pack of 2)	
FLS-APR-2	Large PCB Finger Short for PCBs from 2.2mm to 6mm (Pack of 2)	
FLL-APR-2	Large PCB Finger Long for PCBs from 2.2mm to 6mm (Pack of 2)	
FLSS-APR-2	Large PCB Spring Finger Short for PCBs from 2.2mm to 6mm (Pack of 2)	
FLSL-APR-2	Large PCB Spring Finger Long for PCBs from 2.2mm to 6mm (Pack of 2)	
PF-1	Print Preparation Plate	
VAC-P100	Self-adhesive plates for removal of non-uniform components	
APR-TC3	Color Fine Gauge Thermocouples (includes 3)	
AC-TCK-40-36	Thermocouple, 40 Gauge	

TECHNICAL SPECIFICATIONS		
	APR-5000-XL/XLS	
Input Voltage	200 - 240 VAC	
	50/60 Hz	
	25 Amp Single Phase	
Power Consumption:		
System Total	5100 W	
Pre-Heater:		
Inner Zone	1400 W	
Outer Zone	2800 W	
Reflow Heater	550 W	
Temperature	Closed-Loop Control	
Control Type	(RTD Sensors)	
Maximum Source Temperature:		
Reflow Head	400°C (752°F)	
Pre-Heater	350°C (662°F)	
Airflow Control	Pre-Set to 8,16 &24 I/min	
Supply	Self-Contained Pump	
Nitrogen Input	Nitrogen capable for the top flow	
	(requires 65 psi or 4.6 bar)	
Component Handling / Reflow Nozzles		
Maximum Size	55 mm x 55 mm (2.16" x 2.16") XL, XLS	
	Larger reflow nozzles can be ordered, contact us.	
Minimum Size	0.51 mm x 0.25 mm (0.020" x 0.010")	
Maximum Weight	55g (1.94oz) or 84g (3oz) with VNZ-19	
PCB Handling Capability	XxY	
Standard	622 mm x 622 mm (24.5" x 24.5")	
Rework Area	X x Y	
Head Adjustment	622 mm x 622 mm (24.5" x 24.5")	
Aligned inner preheater and reflow heater	445 mm x 445 mm (17.5" x 17.5" )	
Maximum Thickness	6 mm (0.25")	
Vision	40mm x 40mm (1.6" x 1.6") XL	
Maximum Field of View	55mm x 55mm (2.2" x 2.2") XLS	
Optional Split Field (APR-5000-XLS)	Corner crossover on large component	
System Dimensions W x D x H	914 x 914 x 838 mm (36" x 36" x 33")	
Weight	100 kg (220 lbs)	
System Warranty	1 Year (Excluding Consumables)	
	CE, cTUVus, GS	

# **Scarab Site Cleaning System**

The cost and complexity of today's electronic assemblies are forcing manufacturers to reexamine the tools and techniques in operation today. Contactless cleaning of component pads prior to component replacement is a growing need in the industry.

The Scarab Site Cleaning System ensures accurate and repeatable cleaning of the component pad in one user friendly, single system. The Scarab System redefines performance and addresses the technical demands presented by component manufacturers

The **Scarab Site Cleaning System** addresses industry needs with an automated system capable of cleaning components pads without contact. The motorized design allows the system to clean without contact component pads up to 50mm x 50mm within a 101mm x 101 mm area.

The system can accurately and repeatedly clean pads with pitches of 0.2mm to 1.5mm. The open-ended board holder fits a wide variety of large, small and odd-shaped boards while allowing positioning over the patented dual subzone preheater.

The **Scarab Site Cleaning System** joins the Scorpion Rework System as a solution to the challenges faced by manufacturers in today's rework environment.

# **Operation Features**

today.

- Compact footprint for easy bench top use
- Multiple reflow and vacuum nozzles available to meet your application requirements
- Precision laser height sensor adjusts the Z-axis automatically for consistent operation over the solder removal area
- The system features an option for removing reworkable epoxy underfill from the pad area
- Easy to change collection change for quick and easy disposal of collected solder and glue



### **Hardware Features**

- Desktop sized
- ▶ 2800W dual zone preheater with 550W top heater
- 208-240VAC, 50/60Hz, 15A-13A, Single Phase
- A 343mm (13.5") x open-ended PCB holder
- Motorized X, Y, and Z axis movement on linear rails for long-life and minimal maintenance
- Linux-based integral computer
- External USB for file transfer
- Ethernet connection for remote file management
- Venturi based vacuum system which requires shop air for operation capable of delivering 23inHg.

### **Software Features**

- Auto-Profiling allows operators the ability to create successful reflow profiles the first time
- On the fly profile management of target set points, adding and subtracting time zones, and profile measurement points
- Real time graphical display of solder joint temperatures
- Internal storage of profile data with expansion and transfer via a USB flash drive
- Graphics-based user interface for simple operation
- Password protection for operators and engineers

# **Scarab Site Cleaning System**


The standalone **Scarab Site Cleaning System** allows you to add site cleaning

capability to your operation without the investment of replacing your current component rework system.



Part No.	Description
APR-2000-SCS	Scarab Site Cleaning System
APR-2100-SCS	Scarab Site Cleaning System with Underfill
	Removal Kit
APR-SCS-UK1	Underfill Removal Upgrade Kit





Input Voltage	208-240VAC, 50/60Hz, 15 Amp Single Phase		
Power Consumption			
System Total	2800W		
Inner Zone	900W		
Outer Zone	1800W		
Reflow Heater	550W		
Operating Temperature	41°F (5°C) to 104°F (40°C)		
Maximum Relative humidity	80% at 88°F (31°C) decreasing linearly to 50% at 104°F (40°C)		
Maximum Altitude	6500 ft. (2km)		
Pollution Degree	2 per IEC 644		
Insulation category			
Temperature Control Type	Closed-Loop Control (Thermocouple)		
Laser Class	Alignment Sensor FDA Class IIIa		
	Laser Height Sensor FDA Class II		
Maximum Source Temperature			
Reflow Head	400°C (752°F)		
Pre-Heater (Inner/Outer)	350°C (662°F)		
Airflow			
Control	Low, Medium, & High		
Supply	24V DC Blower		
Vacuum (Venturi generated)	23 inHg @80-100 psi		
Collection Chamber Capacity	6.3k mm3		
PCB Handling Capability			
Maximum Size	13.5" x open (304.8mm x open)		
Maximum Thickness	0.25" (6mm)		
System Dimensions W x D x H	18" x 22" x 26" (457mm x 559mm x 660mm)		
Weight	140 lbs (63.5kg)		
System Warranty	One-year parts & labor		

# MRS-1100A Modular Rework System



# The MRS-1100A Modular Rework System is an integrated convection rework system for the removal and reflow of BGA/CSP and SMT components.

The MRS-1100A is comprised of a convection tool, a preheater, an adjustable tool holder, and a free-standing board holder to create a manually assisted rework system. A series of nozzles, targeting a variety of applications round out the product offering for this system.

With standard features such as programmability, a digital display, program storage of up to 50 profiles, this system is not only versatile, but also easy and efficient to work with. A choice of board holders and accessories are available that make the system capable of handling multiple sizes of PCBs.

The MRS-1100A allows you the choice of using either the embedded profiling capability that can be configured to operate at a fixed temperature, or a four zone programming option. The unit also allows the temperature to be controlled either at the heat output (internal) or at the board (external). The "external" control function uses a thermocouple which can be placed on the board or a component.

# **Key Features & Benefits**

- Digital display for repeatable temperature settings and profile control
- Automatic control of the preheater for simple operation
- Easy profile creation for operator repeatability
- Integrated vacuum pickup for easy component removal
- Hand held or tool holder mounted for operator comfort
- Manual mode for quick setup
- External thermocouple for process setup and verification
- Digital controlled airflow for repeatable results
- X, Y, Z and Theta controls for component alignment
- Adjustable PCB holder for easy change outs
- Automatic vacuum lift off at the end of the cycle
- Password lockout of programmed profiles

#### The 4 components of the MRS-1100A are:

- HCT-1000 Programmable Hand Held Convection Tool.
- 2. PCT-1000 Programmable Pre-heater.
- 3. ATH-1100A Adjustable Tool Holder.
- 4. BH-2000 Free standing board holder.

Part No.	Description
MRS-1100A	Modular Rework System

The 4 components of the MRS system can also be ordered separately.

# HCT-1000 Programmable Handheld Convection Tool



The HCT-1000 is a fully Programmable Hand Held Convection Tool offering fast and easy removal and placement of SMT components.

The HCT-1000 stands out as a versatile convection rework tool. It can be used on its own or as part of the MRS-1100A Modular Rework System for more complex applications.

The system comes equipped with a 5mm nozzle and nozzle adapter. In addition, a wide range of nozzles are available.

# **Key Features & Benefits**

- Integrated vacuum pickup for easy component removal
- Profile creation for operator repeatability and storage for up to 50 user defined profiles
- Manual mode for quick setup
- External thermocouple for process setup and verification
- Hand-piece controls for heater and vacuum
- Programmable, digitally controlled airflow for repeatable results
- Multiple modes of operation: manual, 4 zone heating (with the MRS-1100A System)
- The HCT-1000 is connected to the PCT-1000 via a cable when used as part of the MRS System
- May be used with ATH-1100A Adjustable Tool Holder

# **Technical Specifications**

Size	229 x 178 x 152mm (9" x 7" x 6 ")
Weight	5.4kg (12 lbs.)
Rated Power	600 W
Input Voltage	100-240 VAC, 50/60 Hz
Storage	0°C to 50°C Temperature
	(32°F to 122°F)
Air Flow	5-25 I/minute
Source Temperature Range	Up to 450°C (840°F)
Vacuum Pump	15" Hg (381mm Hg)
Noise Level	<55 dBA

Part No.	Description
HCT-1000	Programmable Hand Held Convection Tool
Includes:	
HCT-PS1000	HCT-1000 Power Supply
HCT-HV1	Hand-piece with integral vacuum, cord and
	connector
HCTA-VC-KIT	Vacuum Cup kit, one of each * (see below)
HCTA-TH1	Hand-piece Tool Holder
HNA-1	Nozzle Adapter
HCTA-NW1	Nozzle Wrench
AC-TCK-36-36	Thermocouple 36 AWG, pack of 2
HCTA-CC	Communications Cable 4ft
HN-J0005	5mm Ø nozzle

#### **Accessories**

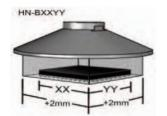
HCT-FS2 1

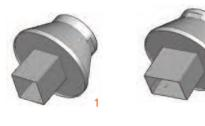
Footswitch, Dual, HCT-1000
HCT-HTRASSY
Heater Assembly
AC-TCK-40-36
Thermocouple 40 AWG, pack of 2
HCTA-VC50-5 *
Vacuum Cup, 3/16" (5.00mm), pack of 5
HCTA-VC64-5 *
Vacuum Cup, ¼" (6.4mm), pack of 5
HCTA-VC80-5 *
Vacuum Cup, 5/16" (8mm), pack of 5
HCTA-VC11-5 *
Vacuum Cup, 7/16" (11mm), pack of 5

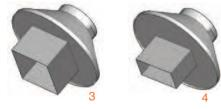


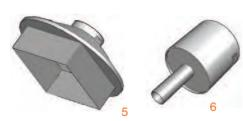
# HCT-1000 Programmable Handheld Convection Tool













#### **HN Series Nozzles**

A series of 14 Nozzles are available for use with the MRS-1000 / HCT-1000. The nozzles fit applications reworking components of all sizes from (including, but not limited to) BGAs, QFPs, LGAs, PLCC and SOIC. A custom nozzle program is also available.

#### **Nozzle Measurement and Selection**

The nozzle part number (the digits after the "B") represents the size of the component. 2mm have been added to each side of the internal nozzle dimension to allow for component access.

Part Number	<b>Component Size</b>	Components
HN-B0707 1	7mm X 7mm	CSP, LGA44
HN-B1010 1	10mm X 10mm	CSP, LGA178, LCC28
HN-B1414 <sup>1</sup>	14mm X 14mm	CSP, QFP, TQFP100
HN-B1408 <sup>2</sup>	14mm X 8mm,	CSP, SOIC24M
HN-B1515 <sup>3</sup>	15mm X 15mm	BGA
HN-B1818 <sup>3</sup>	18mm X 18mm	PLC44, CSP, TQFP100, BGA
HN-B2525 <sup>3</sup>	25mm x 25mm	BGA, PLCC68
HN-B1809 4	18.2mm X 8.5mm	SOLJ28, SOIC28M, TSOP32
HN-B2519 <sup>4</sup>	24.5mm X 18.5mm	QFP100, QFP80
HN-B2727 <sup>5</sup>	27mm X 27mm	BGA
HN-B3232 <sup>5</sup>	32mm X 32mm	BGA
HN-B3535 5	35mm X 35mm	BGA
HN-B4040 5	40mm X 40mm	BGA
HN-J0005 <sup>6</sup>	5mm Ø Diameter	DISCRETE

### **Nozzle Accessories**

HCT-NC	7 Nozzle Carrier
HNA-1	8 Nozzle Adapter
HCTA-NW1	9 Nozzle Wrench





Metcal offers a full custom program for nozzles not available within the standard offering shown above. Please contact us: www.metcal.com

# **PCT-1000 Programmable Preheater**



The PCT-1000 is a fully Programmable Preheater offering more heat capacity for soldering with lower temperatures for faster and higher quality results.

The PCT-1000 provides users exceptional ability to increase heat capacity with highly controlled thermal output.

The PCT-1000 can be used as a stand alone unit or as part of the MRS-1100A Modular Rework System.

### **Key Features & Benefits**

- Adds heat capacity and enables lower process temperatures
- Used in a variety of processes including soldering, desoldering, SMD rework
- Provides faster production rates while lowering overall process temperatures.
- 2 modes: manual for constant heater temperature and profile for greater process control
- 4 programmable heating zones and 1 cooling zone
- Storage for up to 50 user defined profiles for easy set-up
- Heater control with temperature controlled either at the heater output or at the board
- High efficiency vortex heater design maximizes ramp to temperature for increased productivity

-	1	1	
		2	



Part No.		Description	
PCT-1000	1	Programmable Preheater	
Includes:			
PCT-FS1	2	PCT-1000 Foot Switch	
AC-TCK-36-36	3	Thermocouple 36 AWG, pack of 2	

Size	330 x 203 x 76mm
	(13" x 8" x 3")
Weight	3.4kg (7.5 lbs)
Rated Power	1200 W
Input Voltage	100-240 VAC, 50/60 Hz
Storage Temperature	0°C to 50°C
	(32°F to 122°F)
Air Flow	19 cfm (538 l/min)
Source Temperature	25°C to 400°C
Range	(77°F to 752°F)
Operational Modes	Setup, Run, Manual,
·	Active Setup
Display	LCD 20 x 4 display
segments	
Number of Programs	50 memory locations
Number of Zones	5 (4 Heat Zones, 1 Cool
	Down Zone)

# PCT-100 Focused Convection Preheater



**Key Features & Benefits** 

- ▶ For hand soldering, through-hole desoldering, hot air SMT rework, lead-free, multi-layer boards and assemblies with large ground planes
- Improved process time and exceptional control of potentially damaging temperatures
- Vented top plate allows the PCB to be placed directly over the heater for maximum heat transfer
- Integrated or stand-alone board holder
- Optional adjustable-angle arm rest



The PCT-100 is a focused convection preheater that is designed to **provide extra heat capacity** for demanding applications.

Unlike conventional preheaters, the PCT-100 Focused Convection Preheater directly targets the underside of the PCB providing a substantial thermal boost for lead-free processes.

Part No.		Description
PCT-100-11	1	Preheater 115V
PCT-100-21	1	Preheater 230V
PCT-101-11	2	Preheater 115V with Arm Rest
PCT-101-21	2	Preheater 230V with Arm Rest
PCT-102-11	3	Preheater 115V with Arm Rest and
	3	Boardholder
PCT-102-21	3	Preheater 230V with Arm Rest and
	3	Boardholder
PCT-103-11		Preheater 115V with Arm Rest and
		Integrated Boardholder
PCT-103-21		Preheater 230V with Arm Rest and
		Integrated Boardholder
PCT-1HE-11	Heating Element Replacement for	
		PCT-100 115V
PCT-1HE-21		Heating Element Replacement for
		PCT-100 230V
BH-010		Integrated Boardholder for PCT-100
		(see page 53)
BH-100	4	Boardholder for PCT-100
PCT-AR	5	Arm Rest for PCT-100
PCT-ARPAD		Replacement Pad for Arm Rest PCT-AR

Input Voltage	115 V (PCT-100-11)
	230 V (PCT-100-21)
Heater Rating	450 W
Storage Temperature	-10°C-60°C
	(14°F—140°F)
Environmental Temperature	0°C-40°C
	(32°F-104°F)
Air Flow	9.88 cfm (280 l/min)
Control Temperature	Variable up to 300°C
	(572°F)
Surface Resistivity ESD	$10^6\Omega$ - $10^{11}\Omega$
Dimensions (L x W x H)	205 x 155 x 65 mm
	(8" x 6.1" x 2.6")
Weight	1.6 kg (3.5 lbs)
Certificate/Approvals	cTUVus, CE

# Adjustable Tool Holder & Board Holders

# **ATH-1100A Adjustable Tool Holder**



- Designed to work with the HCT-1000 or as part of the MRS-1100A System.
- Uses the Advanced Head Assembly which features 4" of Z axis adjustment, ½" fine adjustment of the X & Y axis as well as 30° θ adjustment.
- Features locking hand-piece retainer, Z axis stop and mounting configurations for stand-alone operation or integrated as part of the MRS-1100A.
- Sturdy and easy to attach to the PCT-1000 Programmable Preheater when incorporated into the MRS System.
- Can be attached to the PCT-1000 or used as a standalone unit

ATH-BASE Optional Base plate for ATH-1100A when used as a standalone unit.

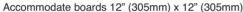


## **Board Holders**



# **BH-2000**

The BH-2000 is a free-standing board holder that provides a solid and stable base for a variety of PCB's. The unit features easily adjustable rails to accommodate boards 8" (203mm) x open-ended.







Accommodate boards 3.5" (89mm) x 7" (178mm)



BH-100 Board Holder. Recommended for use with the PCT-100 Pre-heater

**BH-010** Integrated Boardholder for PCT-100

Minimum PCB size is 0.60" (15mm)







BH-1000 Post-Rail Board Holder. Includes: 4 posts, 2 rails with sliding clips, 4 support pins and flat-head support







BH-PK1000 Board Holder Pin Kit. Includes: 2 discs,2 long pins, 2 short pins

# **HCT-900 Handheld Convection Tool**



**Key Features & Benefits** 

- Versatile Hot Air Tool for soldering and desoldering applications
- Robust and compact design
- Analog controls for both airflow and heat
- Closed loop feedback circuit controls the temperature
- Unique low noise air pump (less than 45 db) provides precise airflow control
- Fully ESD compliant

Part No. Description

HCT-900-11 115V Hand Held Convection Tool


HCT-HE-11 Heating Element, Replacement, 115V

HCT-900-21 230V Hand Held Convection Tool

HCT-HE-21 Heating Element, Replacement, 230V

The HCT-900 Hand Held Convection Tool offers a **low cost**, **versatile rework solution** for a wide variety of production and rework application challenges:

- Rework a wide range of simple and complex SMT components
- Rework pin in-hole devices such as sockets and connectors
- Remove solder shorts and splashes by using it with solder braid and flux
- Plastic applications such as applying shrink wrap to components





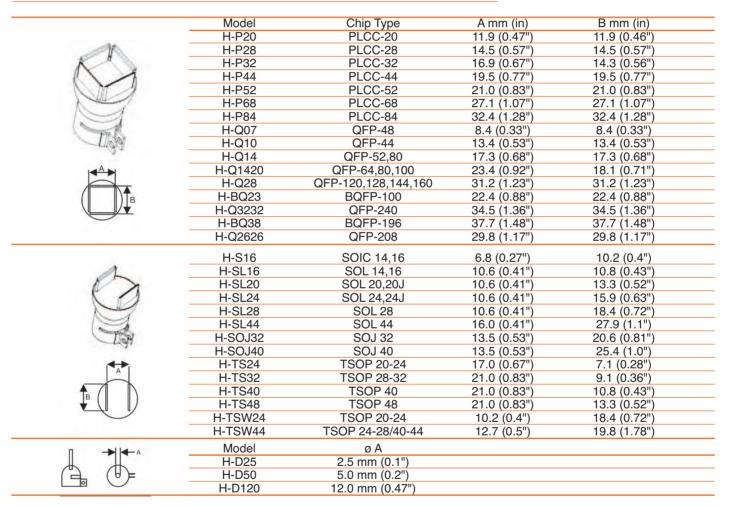
# **HCT-900 Handheld Convection Tool**

#### **Nozzle Selection**

The HCT-900 is supplied with a standard single jet H-D50 (0.2", 5.0mm) nozzle. In addition, two rework nozzle kits, predefined for specific applications, are available, as well as a full selection of nozzles.

NZKT-1	Nozzle Kit for Chip Resistors, SOIC & TSOP Packages. Includes (one each):
	· H-D25
	· H-SOJ40 · H-TS48
NZKT-2	Nozzle Kit for PLCC, QFP & BQFP packages. Includes (one each):
	· H-P20 · H-P44 · H-P84
	∙ H-Q1420     • H-Q2626






Input Line Voltage	230 V HCT-900-21 / 115V HCT-900-11
Power	320 W
Air Pump Type	Diaphragm
Air Flow	6-25 l/min
Control Temperature	100°C - 500°C (212°F - 932°F)
Dimensions (L x W x H)	210 x 170 x 140 mm (8.7" x 6.7" x 5.5")
Noise Level	Less than 46 dBA
Surface Resistivity	Unit: $10^5\Omega$ - $10^6\Omega$ . Hand-piece & tube: $10^7\Omega$ - $10^{11}\Omega$
Weight	4.7Kg (10.4 lbs)
Certification / Approvals	cTUVus, CE

# **HCT2-120 Digital Hot Air Pencil**





The HCT2-120 Hot Air Pencil is the latest addition to Metcal's offering of convection rework tools. This digital handheld convection tool is ideally suited for light rework applications, which use smaller components and integrated circuits.

As component miniaturization continues (i.e. 01005 components) the ergonomics of a pencil allow a user more freedom to access and rework components on the board without affecting adjacent parts. Larger hand-held convection systems commonly reflow and dislodge adjacent components due to a higher minimum airflow.

The HCT2-120's small nozzle sizes and precise and controllable airflow and temperature allow the operator to target only the desired component.

## **Key Features & Benefits**

- 120 Watt Ceramic Heater and Dual Stage Air Pump: Provides the power and performance needed to deliver the right amount of thermal energy.
- Digital Airflow and Temperature Controls: Two LED displays provide a graphical and numerical representation of the desired airflow and temperature.
- Fast Response and Performance: A microprocessor controlled, closed loop feedback system provides fast heating, precise and stable temperature control.
- Standby Mode: When the hand-piece is placed into the workstand, the temperature will drop increasing heater life.
- Universal Power Supply: Automatically senses the input line voltage and adjusts accordingly, which allows for worldwide operation without adaptors or a change in performance.
- Ergonomic and Light Weight Hand-Piece that feels like a pencil, with a rubber grip. Increases operator comfort
- Nozzles: Six nozzles (1.5 mm − 4.0 mm) are included in the unit with a nozzle holder inside the workstand.
- Easily Change Heaters and Nozzles: Both can be changed in seconds, as shown below:



# **HCT2-120 Digital Hot Air Pencil**

# **Applications**

The HCT2-120 was developed for very small surface mount component sizes (1206's and smaller) and low board densities. For denser PCBA's or applications with heavy copper planes; boards >4 layers; or components larger than 5mm², use of a Metcal preheater (see pages 51 and 52) may be necessary.



Part No.		Description
HCT2-120		Digital Hot Air Pencil
Includes:		
HCT-HTR120	1	120W Easy Change Heater
HN-120KIT-6	2	Pack of 6 nozzles (1.5mm, 2.0mm, 2.5mm, 3.0mm, 3.5 mm and 4.0 mm)
HCT-WS120	3	Workstand with nozzle holder
AC-CP2		Heatproof nozzle removal pad





SOICs



0201s



1210s

10 to 40°C
100 – 240 VAC, grounded circuit
50/60 Hz
75W
1.5 – 7.0 LPM
Typically under 52dBA at max airflow
100°-450°C
10% of display value ( > 250°C)
cNRTLus, CE, RoHS + WEEE
105 Ω -109 Ω /sq
10.6 cm (4.2") x 21.3 cm (8.4") x 17.0cm (6.7")
7.6 cm (3.0") x 16.8 cm (6.6") x 8.6 cm (3.4")
5.8 lbs. (2.63 kg)
0.9 lbs. (.4 kg)

# **Portable Fume Extraction Systems**

# BVX-100 Benchtop Single User Arm/Plenum System

- Quiet unit
- Portable, single user unit
- No external ducting or compressor needed
- Powerful 85m³/hr-airflow rate
- Unit easily fits on and under any workbench
- Innovative adaptor transforms the plenum into an arm
- Immediate extraction of fumes, particles and vapors
- Two filtration configurations: heavy soldering and light dust or light duty organic solvent and adhesive applications
- Bi-colored LED light indicates when the filters are blocked and require replacing

Part No.	Description
BVX-101	Bench-Top, single user arm/plenum system, Pre-HEPA-Gas
BVX-103	Bench-Top, single user arm/plenum system, Pre-Gas
Eiltoro	
Filters	
FG-BVX	Deep Bed Gas Filter

Main Filter (Combined HEPA/Gas)

Pre-Filter (Pack of 5)

#### Accessories

FM-BVX

FP-BVX

BVX-ADT	Replacement Arm-To-Plenum Adaptor
BVX-IADT	Inverted Arm Adaptor, ESD Safe
BVX-BCK	Under Bench Mounting Bracket
BVX-CH01	Connection hose, 50mm (2") diameter, 1.8m (6') long
BVX-TB01	Table bracket with 2 C-clamps



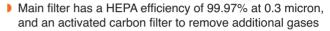




Filters are easy to remove and replace.

# BVX-200 Two Stations Portable Filter Unit

- Two station arm design for dynamic fume extraction
- Quiet brushless motor
- Complete portability, placed under or next to the bench-top
- Fitted with 2 x 50mm (2") Ø arms or 1 x 63mm (2.5") Ø arm



- Deep-bed gas filter for high capacity of gas filtration, such as cleaning with solvents or conformal coatings
- Audible alarm informs operators when filters need replacing
- Easy access bench-top on/off remote switch

Part No.	Description
BVX-201	Filter unit for 2 stations, Pre-HEPA-Gas
BVX-203	Filter unit for 2 stations, Pre-Deep Bed Gas
BVX-201-KIT	Filter unit with 2 BVX-ARML, Pre-HEPA-Gas
BVX-201-KIT1	Filter unit with 2 BVX-ARM-K1, Pre-HEPA-Gas

Filters		
FP-BVX200	Pre-Filter (Pack of 5)	
FM-BVX200	Main Filter HEPA Carbon	
FG-B\/X200	Deen Red Gas Filter	

Accessories	
BVX-ARM-K1	BVX-ARM 760mm (30") with 1.8m (6') long hose & table bracket w/ C-clamps
BVX-ARM-K2	BVX-ARM 760mm (30") & table bracket w/ C-clamps
BVX-ARM	Arm flexible ESD safe, 760mm (30")
BVX-ARML	Arm flexible ESD safe, 1.5m (59") with arm clip
BVX-TB01	Table bracket with 2 C-clamps
BVX-CH01	Connection hose, 50mm (2") diameter, 1.8m (6')
BVX-CH02	Connection hose, 50mm (2") diameter, 3.6m (12')
RPS-1	Remote power switch (for use with BVX-200 only)

	BVX-100	BVX-200
Static Pressure (suction force)	1250 Pa (5"WC)	850 Pa (3.5"WC)
Fan Capacity	110m <sup>3</sup> /h (65 cfm)	250m³/h (150 cfm)
Flow Rate (with filter)	85m³/h (50 cfm)	2 x 75m <sup>3</sup> /h (45 cfm)
Air Inlets/Number of Stations	1	2
HEPA Efficiency	99.97% at 0.3 micron	99.97% at 0.3 micron
Noise Level	< 55 db A	< 55 db A
Dimensions (W x D x H)	300mm x 230mm x 290mm (11.8" x 9.1" x 11.4")	508mm x 254mm x 388mm (20" x 10" x 15.3")
Weight	9kg (20 lbs)	9kg (20lbs)
Voltage	100-240 VAC	100-240 VAC
Frequency	50-60 Hz	50-60 Hz
Power	85 watt	85 watt
Certification	UL, CSA, CE	UL, CSA, CE
		3.6 m (12') Max duct run

# **Multi-function Extraction Systems**

# MFX-2200C Particle Fume Extraction System

The multi-user MFX-2200C Fume Extraction System provides the ultimate performance in a compact size that easily fits under most workbenches. It is ideal for removing solder fumes and filtering laser fumes.

## **Key Features & Benefits**

- Excellent air flow performance
- Large, pleated pre-filter
- ▶ HEPA filter rating of 99.97% at 0.3 micron
- Casters as standard
- Dust filter seal keeps filter housing clean
- Minimum operating noise
- Compact size, unit fits under most workbenches
- Connects up to 4 Omniflex arms with rectangular nozzle (EA1122) or large hood (EA1126)
- Connects up to 8 BVX arms or 8 Omniflex arms with tapered nozzle (EA1124)

Part No.	Description
MFX-2200C-A	Particle Fume Extraction System Analog 110V
MFX-2206C-A	Particle Fume Extraction System Analog 230V
MFX-2200C-D	Particle Fume Extraction System Digital 110V
MFX-2206C-D	Particle Fume Extraction System Digital 230V
Filters	
FIL22P030	Prefilter Pleated 60% Efficiency (Pack of 2)
FIL22H070	Combination Filter HEPA/Carbon
Accessories	
AC2204	Top cover with 2 air inlets Ø100mm (4") and 2 air inlets Ø 63mm (2.5")

#### **Technical Specifications**

•	110V Units	230V Units
Air Inlet Openings	4 x Ø2.5"	4 x Ø63mm
Fan Capacity	600 cfm	900m³/h
Flow Rate	400 cfm	600m <sup>3</sup> /h
HEPA Efficiency	99.97% at 0.3 micron	99.97% at 0.3 micron
Static Pressure	4.5" WC Max	1075 Pa
Power Supply	100-120VAC, 60Hz	220-240VAC, 50Hz
Power	400 Watt	400 Watt
Noise Level	58 dbA	58 dbA
Dimensions (W x D x H)	17.7" x 20.7" x 26.4"	450 x 525 x 670mm
Weight	93 lbs	43 Kg
Certification	UL, CSA	CE
Max duct run	100'	30 m

#### **Controls and Filter Monitor**

- Unit On/Off Switch with power indicator
- Thermal overload protection
- Analog models with filter status gauge
- Digital models with filter status indicator lights and other control options

# MFX-2200G Gas Fume Extraction System

The MFX-2200G Fume Extraction System has been specifically designed for the removal of gases and vapors from a range of heavy duty bench-top applications, including solvent cleaning, gluing/bonding and conformal coatings.



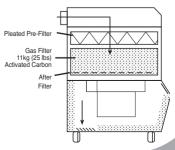
#### **Key Features & Benefits**

- High capacity gas filter cartridge ensures a long dwell-time of the gases inside the filter media
- Large, pleated pre-filter
- Casters as standard
- Minimum operating noise
- Provides air flow for two exhaust cabinets
- The unit lid features 100mm (4") and 63mm (2.5") air inlet flanges suitable for the connection of exhaust arms or cabinets

Part No.	Description
MFX-2200G-A	Gas Fume Extraction System Analog 110V
MFX-2206G-A	Gas Fume Extraction System Analog 230V
MFX-2200G-D	Gas Fume Extraction System Digital 110V
MFX-2206G-D	Gas Fume Extraction System Digital 230V
Filters	
FIL22P040	Prefilter Pleated 85% Efficiency
FIL22G010	Gas Filter Cartridge 11kg (25lbs)
FIL22G020	Carbon Refill Kit 11kg (25lbs)
Accessories	
AC2202	Top cover with 4 air inlets Ø 63mm (2.5")

	110V Units	230V Units
Air Inlet Openings	2xØ4" & 2xØ2.5"	2xØ100mm & 2xØ63mm
Fan Capacity	600 cfm	900m³/h
Flow Rate	350 cfm	550m³/h
Static Pressure	4.5" WC Max	1075 Pa
Power Supply	100-120VAC, 60Hz	220-240VAC, 50Hz
Power	400 Watt	400 Watt
Noise Level	58 dbA	58 dbA
Dimensions (W x D x H)	17.7" x 20.7" x 26.4"	450 x 525 x 670mm
Weight	115 lbs	52 Kg
Certification	UL, CSA	CE
Max duct run	100'	30 m





# **Omniflex & BVX Arms**



The **Omniflex Arms** (Ø63mm) are designed for higher airflow rates and effective fume capture from greater distances. A unique ball/socket design provides an unmatched flexibility in maneouvring and positioning. The arms can be adjusted in working length or radius, simply by adding or removing Omniflex components. ESD conformance is ensured through the use of fully conductive material.

### **Key Features & Benefits**

140m<sup>3</sup>/h (85cfm) air flow rating (varies with nozzle)

**Description** 

• 63mm (2.5") diameter

Part No.

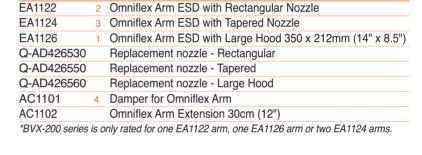
0.6m (24") long with optional extensions of 300mm (12")











The BVX Arms (Ø50mm) are the most economical solution while providing good airflow rates and high flexibility. The spiral rolled duct can be tightened in stiffness and can be positioned precisely. The BVX Arm-K2 kit includes a mounting plate and c-clamps for universal mounting. A Y-connection piece is available to connect two BVX Arms to one hose.

### **Key Features & Benefits**

- ▶ 75m³/h (45cfm) air flow rating
- ▶ 50mm (2") ducting with 40mm (1.75") nozzle
- 760mm (30") long
- BVX Arms compatible with all units

7	5
	6

Part No.	Description
BVX-ARM-K1 5	1 BVX-ARM 760mm (30") long with 1.8m (6') long hose and
	table bracket with C-clamps
BVX-ARM-K2	1 BVX-ARM 760mm (30") long and table bracket with C-clamps
BVX-ARM	Arm flexible ESD safe, 760mm (30") long
BVX-ARML	Arm flexible ESD safe, 1.5m (59") long with arm clip
BVX-NOZ1	Replacement ESD nozzle, 40mm dia

Connection	Hoses	for Omniflex	and BVX Arms	

CH0251	6 Connection Hose 2.5m x Ø63mm (8' x 2.5") with clamps
CH0252	6 Connection Hose 3.5m x Ø63mm (12' x 2.5") with clamps
CH0253	6 Connection Hose 7.5m x Ø63mm (25' x 2.5") with clamps
AC2025	7 Y-Piece for Ø63mm (2.5") hose with clamps

# **Tip Extraction**

# **BTX-208 Portable Tip Extraction Unit**

### **Key Features & Benefits**

- ▶ High performance extraction directly from the tip of any iron
- ▶ Easy extraction network configuration for up to 8 benches
- Designed for under-bench installation
- Main filter has a HEPA efficiency of 99.97% at 0.3 micron, and an activated carbon filter to remove gases
- ▶ Both pre- and main- filters can be changed independently
- Plug-and-play ducting system for simple, flexible low cost solution and fast installations
- Universal hose connection kit

Part No.	Description
BTX-208	Filter Unit for 8 Tip Extraction Stations, Pre/HEPA/Gas
Filters	
FP-BVX200	Pre-Filters (pack of 5)
FM-BVX200	Main Filter, HEPA 99.95% / Carbon

### **Iron Adapter Kits**

AC-FX1	Universal tip extraction
	iron adapter clip



### **CONNECTION KITS:**

BTX-CK2-25	Connection Kit for 2-4 stations with 2.5m (8') Long Hose
BTX-CK4-50	Connection Kit for 4-8 stations with 5m (16') Long Hose
BTX-CK4-75	Connection Kit for 4-8 stations with 7.5m (25') Long Hose

#### **Individual Parts**

CH0121	1	Flexible Hose Ø35mm x 2.5m (8') Long
CH0122	1	Flexible Hose Ø35mm x 5m (16¹) Long
CH0123	1	Flexible Hose Ø35mm x 7.5m (25') Long
AC-TX001-4	2	Couplings with 2 Glands 5.6mm (pack of 4)
AC-TX002-2	3	T-Piece Connector (pack of 2)

CONNECTION KITS		BTX-CK2-25	BTX-CK4-50	BTX-CK4-75
Max number of stations	single-row bench	2	4	4
when using 5.6mm tubes	double-row bench	4	8	8
		Qty	Qty	Qty
Flexible Hose Ø35mm (1.25"	)	2.5m (8')	5.0m (16')	7.5m (25')
Coupling with 2 Glands 5.6m	m 2	4	4	
T-piece Connector		0	1	1
Roll of Vinyl Tape		1	1	1
	Max number of stations when using 5.6mm tubes  Flexible Hose Ø35mm (1.25" Coupling with 2 Glands 5.6m T-piece Connector	when using 5.6mm tubes double-row bench  Flexible Hose Ø35mm (1.25")  Coupling with 2 Glands 5.6mm 2  T-piece Connector	Max number of stations when using 5.6mm tubes         single-row bench double-row bench         2           Qty           Flexible Hose Ø35mm (1.25")         2.5m (8")           Coupling with 2 Glands 5.6mm 2         4           T-piece Connector         0	Max number of stations when using 5.6mm tubes         single-row bench double-row bench         2         4           When using 5.6mm tubes         double-row bench double-row bench         4         8           Qty         Qty           Flexible Hose Ø35mm (1.25")         2.5m (8')         5.0m (16')           Coupling with 2 Glands 5.6mm 2         4         4           T-piece Connector         0         1

Max. number of stations	8
Flow Rate per station	>28 l/min
Noise Level	< 55 db A
Dimensions (W x D x H)	508mm x 254mm x 388mm (20" x 10" x 15.3")
Weight	9kg (20lbs)
Voltage	100-240 VAC
Frequency	50-60 Hz
Power	85 Watt
Max Duct Run	30m (100')
Certification	UL/CSA/CE





# DX-250 / 350 Digital Dispensers

# **DX-250 Series Digital Dispenser**



The DX-250 Series is a high performance Digital Dispenser. Complete with a range of accessories, the micro-air dispensing system unites affordability with high accuracy and repeatability for exceptional results.

These user friendly fluid dispensing systems include a

digital timer with a rotary control time knob for easy setup and a vacuum suck-back control for all viscosities of fluids

#### **Key Features & Benefits**

- Small footprint and lightweight
- Economical dispenser
- Highly accurate and repeatable micro-air dispensing
- Digital timer and vacuum controls
- Available in two versions of operating pressure: 0 to 100 psi for general applications, and 0 to 15 psi for specific low viscosity applications
- Packaged ready to use with a universal power supply, foot switch, air hose, sample tips, syringe barrels and adapter.
- I/O Interface for robotic applications

Part No.	Description
DX-250	Digital Dispenser 0 to 100 psi (0 to 6.9 bar)
DX-255	Digital Dispenser 0 to 15 psi (0 to 1.0 bar)

### **Technical Specifications**

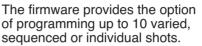
Size (W x L x H)	152mm x 165mm x 178mm (6" x 6.5" x 7")
Weight	1.2Kg (2.6 lb)
Cycle Rate	600 cycle/minute
Timing Range	0.020 to 60.000 seconds
Timing Tolerances	+/- 0.001%
Input Voltage	100-240 VAC
Input Frequency	50-60 Hz
Cycle Mode	TIMED, PURGE
I/O Interface	Initiated by voltage or contact closure
Certification	CE, TUV-GS, NRTL
Warranty	1 year





# **DX-350 Series Digital Dispenser**

The DX-350 Series is a microprocessor-driven and fully digital Dispenser. Intuitive to use, the DX-350 dispenses low, medium and high-viscosity fluids accurately and consistently.





The DX-350 includes an adjustable vacuum-driven "suckback" to control material "tailing" and waste.

### **Key Features & Benefits**

- Small footprint and lightweight
- 10 programmable dispense routines and 4 operating modes
- Digital timer, pressure and vacuum read-outs
- Accurate reproduction of sequences of beads or dots
- Adjustable vacuum suck back feature for controlling drips of fluid between dispense cycles
- Available in two versions of operating pressure: 0 to 100 psi for general applications, and 0 to 15 psi for specific low viscosity applications
- Packaged ready to use with a universal power supply, foot switch, air hose, sample tips, syringe barrels and adapter
- I/O Interface for robotic applications

Part No.	Description
DX-350	Digital Dispenser 0 to 100 psi (0 to 6.9 bar)
DX-355	Digital Dispenser 0 to 15 psi (0 to 1.0 bar)

Size (W x L x H)	152mm x 165mm x 178mm (6" x 6.5" x 7")
Weight	1.2Kg (2.6 lb)
Cycle Rate	1200 cycle/minute
Timing Range	0.008 to 60.000 seconds
Timing Tolerances	+/- 0.001%
Input Voltage	100-240 VAC
Input Frequency	50-60 Hz
Memories	10 programmable
Cycle Mode	TIMED, INTERRUPT, TEACH, PURGE
I/O Interface	Initiated by voltage or contact closure
Certification	CE, TUV-GS, NRTL
Warranty	1 year





# **Dispensing Tips**



#### **TE Tips Series**

- Stainless-steel cannula with a double Helix polypropylene hub
- Burr-free and electro-polished cannula for unobstructed and consistent material flow
- Silicone and chloride free
- Sold in packs of 50

Gauge	1/4" (6.35mm)	1/2" (12.7mm)	1" (25.4mm)	1-1/2" (38.1mm)
14		914050-TE	914100-TE	914150-TE
15		915050-TE	915100-TE	915150-TE
18	918025-TE	918050-TE	918100-TE	918150-TE
20	920025-TE	920050-TE	920100-TE	920150-TE
21	921025-TE	921050-TE	921100-TE	921150-TE
22	922025-TE	922050-TE	922100-TE	922150-TE
23	923025-TE	923050-TE	923100-TE	923150-TE
25	925025-TE	925050-TE		
27	927025-TE	927050-TE		
30	930025-TE	930050-TE		
32	932025-TE			
34	934025-TE			



### **TE Bent Tip Series**

- Precision bent tips at 45° and 90° angles
- Perfect for dispensing fluid in hard to reach places
- Sold in packs of 50

1/2" (12.7m	1/2" (12.7mm)1-1/2" (38.1mm)				
Gauge	90°	45°	45°		
14	914050-90BTE	914050-45BTE	914150-45BTE		
15	915050-90BTE	915050-45BTE			
18	918050-90BTE	918050-45BTE	918150-45BTE		
20	920050-90BTE	920050-45BTE			
21	921050-90BTE	921050-45BTE	921150-45BTE		
22	922050-90BTE	922050-45BTE			
23	923050-90BTE	923050-45BTE			
25	925050-90BTE	925050-45BTE			
27	927050-90BTE	927050-45BTE			
30	930050-90BTE	930050-45BTE			

# Color Coding and Gauge For TE Series and TE Bent Tips

 Gauge	Colour	I.D. (inches)	I.D.(mm)
14	Olive	0.063	1.600
15	Amber	0.054	1.371
18	Green	0.033	0.838
20	Pink	0.024	0.610
21	Purple	0.020	0.508
22	Blue	0.016	0.406
23	Orange	0.013	0.330
25	Red	0.010	0.254
27	Clear	0.008	0.203
30	Lavender	0.006	0.152
32	Yellow	0.004	0.102



#### **BT Series**

- Double Helix Brush Tips for "spread" applications such as glues and other materials.
- Soft brush is made of Red Sable
- ▶ Stiff brush is made of Nylon
- Available in packs of 12.

Gauge	Soft Bristle	Stiff Bristle	
16	916BT-SOFT	916BT-STIFF	
18	918BT-SOFT	918BT-STIFF	
22	922BT-SOFT	922BT-STIFF	



# **TS-P Plastic Series Tips**

- Flexible tips allow access to hard to reach areas
- ▶ 1-1/2" but length can also be customized
- Ideal for CA applications
- Both hub and cannula are made from polypropylene
- ▶ Sold in packs of 50

Gauge	Colour	TS-P Needle
15	Grey	915150-PTS
16	Brown	916150-PTS
18	Pink	918150-PTS
20	Yellow	920150-PTS
22	Black	922150-PTS
25	Red	925150-PTS



#### **TT Series Tips**

- Tapered tip prevents blockage and increase flow of high viscosity filled materials
- Standard tips molded in high density polyethylene with UV light block additive
- ▶ Rigid tips are molded in polypropylene
- Sold in packs of 50

Gauge	Colour	Standard TT Tips	Rigid TT Tips
14	Olive	914125-DHUV	914125-RIGID
16	Grey	916125-DHUV	916125-RIGID
18	Green	918125-DHUV	918125-RIGID
20	Pink	920125-DHUV	920125-RIGID
22	Blue	922125-DHUV	922125-RIGID
25	Red	925125-DHUV	925125-RIGID
27	Clear	927125-DHUV	927125-RIGID




### **Dispensing Tip Kit**

Kit contains a selection of most popular TE, TE Bent and TT tips

900-NK	Dispensing Tip Kit

# **Dispensing Consumables**



# **End Caps**

- Designed to seal large end of the syringe barrel
- Ensure no contaminants come in contact with material during storage
- Made from polyethylene
- Available in packs of 50

Size	End Cap	
3cc	903-ECB	
5cc	905-ECB	
10cc	910-ECB	
30/55cc	93055-ECB	



#### **Air Powered Pistons**

- Wiper Pistons provide a seal for low to medium viscosity fluids
- Straight Wall Pistons for reduced stringing with medium to high viscosity fluids
- Both styles of pistons are made from polyethylene
- Sold in packs of 50

Size	Wiper Piston (White)	Straight Wall (Red)	Easy Flow (Blue)
3cc	903-WW	903-SWR	903-EFB
5cc	905-WW	905-SWR	905-EFB
10cc	910-WW	910-SWR	910-EFB
30/55cc	93055-WW	93055-SWR	93055-EFB

	700 Series Color	Application Examples
Smooth Piston	Blue	Anaerobic, epoxy, flux, SMA, oil, silicone, UV
Tighter Piston	White	Any fluid used on a mechanical rod/gun including UV
Straight Wall Piston	Red	SMA, Solder paste, viscous grease



#### **Syringe Barrels**

- Unique ultra-low draft of inner diameter yield high accuracy and stability
- Industry compliant silicone / chloride free, low friction polypropylene
- 3 colours: Natural for most generic applications, Amber for protection of UV/visible light block (up to 520nm), Black for total light block
- ▶ Sold in packs of 50

Size	Natural	Dark Amber	Black
3cc	903-N	903-D	903-B
5cc	905-N	905-D	905-B
10cc	910-N	910-D	910-B
30cc	930-N	930-D	930-B
55cc	955-N	955-D	955-B



### Tip Cap

- Use to seal syringe barrel when not in use
- Fits all syringe sizes
- Blue stand up tip cap that enables the syringe barrel to stand upright
- Made from polypropylene
- ▶ Sold in packs of 50





900-ORTC	Tip Care Double Helix Thread, Orange
900-BTC	Tip Care Double Helix Thread, Black
900-STC	Stand-up Tip Cap, Blue

### **Syringe Assembly Kits**

 Packaged together in ready-to-use kits of 50 each (syringe and Wiper Piston, without piston inserted)

Size	Natural	Natural with blue piston
3cc	903-NW	903-NBL
5cc	905-NW	905-NBL
10cc	910-NW	910-NBL
30cc	930-NW	930-NBL
55cc	955-NW	955-NBL



### **Manual Syringe Barrels**

- Provide simple and quick dispensing solutions without the need for compressed air
- Molded from Polypropylene resin, manual plungers
- Compatible with a wide range of dispensing fluids
- Pistons are made from thermoplastic rubber
- Available dry or with lubrication
- Sold in packs of 50

Part No.	Description
903-PL	Manual Plunger, 3cc
903-PRD	Manual Piston Rubber, 3cc
903-PRL	Manual Piston Rubber, Lub, 3cc
905-PL	Manual Plunger, 5cc
905-PRD	Manual Piston Rubber, 5cc
905-PRL	Manual Piston Rubber,Lub, 5cc
910-PL	Manual Plunger, 10cc
910-PRD	Manual Piston Rubber, 10cc
910-PRL	Manual Piston Rubber, Lub, 10cc
930-PL	Manual Plunger, 30cc
930-PRD	Manual Piston Rubber, 30cc
930-PRL	Manual Piston Rubber, Lub, 30cc

# Foot Valve Dispenser & Accessories

### 924-DFV Series Foot Valve Dispenser



The 924-DFV Series Foot Valve Dispenser offers increased production combined with dispenser economy. Floor mounted, they have a built in pressure regulator, pressure gauge and a unique fast-dump, three-way air valve. Output rate and shot size are operator controlled.

The 924-DFV is the ideal basic dispensing unit for most

general applications of adhesives, sealants, coatings and compounds.

The 924-DFV-VAC features a vacuum suck-back to prevent very thin materials from dripping to reduce tailing or stringing with thicker materials.

### **Key Features & Benefits**

- Ideal for applications where electricity is prohibited
- Robust design
- ▶ Floor mounted conserves bench space
- No programming required

Part No.	Description
924-DFV	Foot Valve Dispenser
924-DFV-VAC	Foot Valve Dispenser with Vacuum

# **Technical Specifications**

Size (W x L x H)	124mm x 206mm x 121mm (8.1" x 4.9" x 4.7")
Weight	1.8Kg (4 lb)
Input Pressure	100 psi max (6.9 bar)
Operating Pressure	Up to 100 psi (6.9 bar)
Cycle Mode	Manual
Vacuum Force	Up to 15" of Hg (924-DFV-VAC only)
Warranty	1 year





### **Receiver Head Assembly**

- Connecting link between time/pressure controllers and Syringe assemblies
- Provides a safe connection for accident proof dispensing
- Available with 3 or 6 feet of tubing
- Includes: receiver head with O-ring, tubing and male quick connector
- ▶ Receiver heads are made of Delrin®
- Sold individually

Size	3' Hose	6' Hose
3cc	903-3RHB	903-6RHB
5cc	905-3RHB	905-6RHB
10cc	910-3RHB	910-6RHB
30/55cc	93055-3RHB	93055-6RHB

# **Replacement O-rings for Receiver Head**

Sold in packs of 10

Size	EPR O-ring	VITON O-ring
3cc	P3015EPK	P3019VPK
5cc	P3016EPK	P3020VPK
10cc	P3017EPK	P3021VPK
30/55cc	P3018EPK	P3022VPK



### **Manual Syringe Gun**

- Lightweight barrel applicator gun
- Provides excellent control for medium/high viscosity products
- Easy to use. No dripping or mess

Size	Manual Syringe Gun	Plunger Rod
10cc	910-MSG	71000ROD
30cc	930-MSG	73000ROD
55cc	955-MSG	

#### **Vacuum Pencil**

- Use for pick and place function
- Stand-alone vacuum pick-up requires shop air
- Optional Mixed Kit of Vacuum Cups also available



TS8120	Vacuum Pick Up Assembly

### Syringe Holder

▶ Use for 900 Series syringes

SH-300 Syringe Holder



# N. T.

### **Finger Switch Assembly**

- Use with Metcal dispensers and syringes in place of a foot pedal
- Provides control at your finger tip

DX9010 Finger Switch Assembly for DX Series Dispenser

2016





www.metcal.com

